



Medical Student Handbook







Contents

Welcome to East Sussex Healthcare NHS Trust
Being Professional on Your Placement
The Importance of being Punctual 4
Problems? Concerns? Frustrated? Worries? Questions?
Undergraduate Leads5
Undergraduate Admin Team5
Educational Fellows7
Knowledge and Library Services
Printing
Wifi
EOLAS
Revising for Final Exams?
Faith Centre and Multi-Faith Prayer Rooms
Pastoral Care
Harassment and Discrimination
Freedom to Speak Up Guardians (esht.nhs.uk)
Hastings Students BSMS Y3 & Y4 offsite accommodation: Roost
Eastbourne Students, all years
Public Transport
BSMS Travel Policy
Surgery at Conquest Hospital
Useful Information
Guidelines
Drugs
Conquest Hospital Map
Eastbourne Hospital Map
Wards at Eastbourne DGH
Wards at Conquest
Car Parking Slip
Leaving ESHT
QR Code

This booklet can also be found online:

www.esht.nhs.uk/medical-education/programmes/medical-students/

Welcome to Fast Sussex Healthcare NHS Trust

Dear Medical Student

On behalf of East Sussex Healthcare, we extend a very warm welcome to you all. We will do all that we can to make your stay enjoyable, educational and productive during your time with us at East Sussex Healthcare NHS Trust. The Trust provides services from two acute hospitals, Eastbourne District General Hospital and Conquest Hospital in Hastings.

Please make sure you read and understand the following:





- 1. Always introduce yourself to patients, let them know your name and that you are a medical student. Make sure the patient does not object to you being present.
- 2. Always wear your Medical School's ID badge along with our Medical Student Swipe card, making sure it is clearly visible.
- 3. Dress cleanly and smartly.
- 4. Arrive on time each day and do not leave your placement early unless you have agreed this with your supervisor.
- 5. Attend teaching sessions if they're offered.
- 6. Make sure you know who is responsible for directly supervising you on your placement and on the ward/clinic.
- 7. Make sure you know how to raise any concerns by speaking to your supervisor, your education fellow, the medical education team or one of our pastoral fellows.
- 8. Return your Swipe Card to the admin office at the end of your placement and your keys to the accommodation officer on or before the agreed departure time.
- 9. The first time in an unfamiliar location, please familiarise yourselves with emergency exits. Be familiar with the Emergency Procedures and FIRE Information on Page 17.
- 10. Social Media: We follow GMC guidelines

(https://www.gmc-uk.org/-/media/gmc-site/ethical-guidance/mdg-2023/using-social-media-as-a-medical-professional-english.pdf) Please read and be aware of these guidelines. If there is anything you are unsure of, please ask us.

11. As a future doctor, you have a duty to follow the GMC's medical student guidance in <u>Good Medical Practice</u>

The Importance of being Punctual



Please do not be late for any teaching event.

Please respect our consultants, doctors and other teaching professionals by arriving on time. Ideally, at least 5 minutes beforehand which will allow you time to settle into the classroom.

Arriving on time reduces your stress, shows you are organised and serious about your learning. It also shows respect for the tutors, their roles and responsibilities and who often sacrifice their time with patients to teach you valuable, new skills.

Make punctuality a priority.

Thank you!

Problems? Concerns? Frustrated? Worries? Questions?

Please do not wait until the end of your placement before highlighting any problems. We are here to help.

Contact your programmer administrator, the education fellows, your consultant, your pastoral fellow or any member of the Medical Education Team to discuss any concerns you may have, no matter how small you may think it is.

We are here to help and to make sure you get the learning experience you deserve.

So let's talk!



Undergraduate Leads

Role	Eastbourne	Conquest Hospital
KCL Sub Dean	Dr John Somarib	Dr Chris Scanlan
	johnsomarib@nhs.net	cscanlan@nhs.net
KCL Acute Care Block Lead:	Mr Mohammed QURAISHI	Dr S Berliti
	mohammed.quraishi1@nhs.net	stefano.berliti@nhs.net
		Mr Y El-Dhuawaib
		yesar.el-dhuwaib@nhs.net
KCL LTC Block Lead:	Dr R Nahas	Dr T Christopherson
	rannienahas@nhs.net	thereza.christopherson1@nhs.net
BSMS UG Lead Cross Site	Prof U Dashora	
	u.dashora@nhs.net	
BSMS Year 5 Lead	Dr N Sargant	Dr S Berliti
	nigel.sargant@nhs.net	stefano.berliti@nhs.net
BSMS Year 3 Lead	Dr A Elzein	Dr Ariful Islam
	abier.elzeim@nhs.net	ariful.islam@nhs.net
BSMS Year 4 Lead	Miss M Nair	
	<u>mininai</u>	r@nhs.net

Undergraduate Admin Team

Role	Eastbouri	ne & Conquest Hospital
Programme Leader	Luisa Tomasetti <u>Luisa.tomasetti@nhs.net</u>	
Role	Eastbourne	Conquest Hospital
Programme Administrator KCL Year 5	Angela Geoghegan a.geoghegan@nhs.net	Mauricio Lomba mauricio.lomba@nhs.net
Programme Administrator Year 3 BSMS	Angela Geoghegan a.geoghegan@nhs.net	Julie Deeprose julie.deeprose@nhs.net
Programme Administrator Year 4 BSMS	Vicky Parslow v.parslow@nhs.net	Mauricio Lomba mauricio.lomba@nhs.net
Programme Administrator Year 5 BSMS	Vicky Parslow v.parslow@nhs.net	Julie Deeprose Julie.deeprose@nhs.net

Consultants

Conquest, Hastings Consultants Cardiology Dr Kaylar Dr Dickinson Respiratory Dr S Merritt Dr O Kankam Dr T Christopherson Dr T Nakos Dr R Reddy		
Dr Kaylar Dr Dickinson Respiratory Dr S Merritt Dr O Kankam Dr T Christopherson Dr T Nakos		
Dr Dickinson Respiratory Dr S Merritt Dr O Kankam Dr T Christopherson Dr T Nakos		
Respiratory Dr S Merritt Dr O Kankam Dr T Christopherson Dr T Nakos		
Dr S Merritt Dr O Kankam Dr T Christopherson Dr T Nakos		
Dr O Kankam Dr T Christopherson Dr T Nakos		
Dr T Christopherson Dr T Nakos		
Dr T Nakos		
Di Kileday		
Gastroenterology		
Dr M Whitehead		
Dr S Fong		
Dr A Zubir		
Dr F Cuison		
<u>Diabetes & Endocrinology</u>		
Prof U Dashora		
Dr S Kumar		
MAU/ AAU		
Dr S Berliti		
Dr V Clarke		
/ICU		
s Scanlan		
ton (Admin)		
Sue Pooley (Admin @ EDGH)		
e Consultants		
Miss M Nair		
Consultants		
Dr J Pai		
licine Consultants		
Dr P Cornelius		
Dr D Vidler		
Mr G Youssef		
1		

General Surgery Consultants			
N/A	Mr A Aldridge		
	Mr J Buchanan		
Urology	Miss I Donnellan		
Mr M Quraishi	Mr Y El-Dhuiwaib		
	Mr M Klimovskij		
<u>ENT</u>	Mr R Harshen		
Mr Kesse	Mr M Miller		
	Miss A Morris		
	Miss E Shah		
	<u>Trauma & Orthopaedrics</u>		
	Mr Thiagaraj		
	Mr S Selmon		
Care	Care of Elderly Consultants		
Dr C Biyanwila (Stroke)	Dr J Rahmani		
Dr M Fonseka	Dr H McIntyre		
Dr R Nahas	Dr E Mucci		
Dr A Nahhas	Dr Tin Tin Win		
Dr H Alexander			

Educational Fellows

Name	Department	Site	NHS email
Dr Sadia Afrose	Emergency Medicine	Conquest	sadia.afrose@nhs.net
Dr Yasmin Alagaratnam	Palliative Medicine	Conquest	yasmin.alagaratnam1@nhs.net
Dr Ibrahim Elsherbini	General Surgery/Simulation	Conquest	ibrahimelsherbini@gmail.com
Dr Basim Fraz	Acute Medicine/SDEC	Conquest	basimfraz@gmail.com
Dr Tristan Holt	General Surgery	Conquest	tristan.holt2@nhs.net
Dr Tanzia Latifi	Emergency Medicine	Conquest	t.latifi@nhs.net
Dr Mehzabeen Mishma	Medicine (Rotational)	Conquest	mehzabeen.mishma@nhs.net
Dr Krishna Tavrawala	Medicine (Rotational)	Conquest	krishna.tavrawala@nhs.net
Dr Hannah Jawwad	Emergency Medicine	EDGH	hannah.jawwad@nhs.net
Dr Rahul Karuppannan	Emergency Medicine	EDGH	r.karuppannan@nhs.net
Dr Hani Khaldi	Acute Medicine/SDEC	EDGH	hani.khaldi@nhs.net
		EDGH	
Dr Salwa Owasil	Rheumatology/Simulation		salwa.owasil@nhs.net
Dr Samuel Rose	Palliative Medicine	EDGH	samuel.rose@nhs.net
Dr Shabih Zahra	Emergency Medicine	EDGH	shabih.zahra@nhs.net

Knowledge and Library Services

	Conquest Hospital	EDGH	
Contact Details	Tel: 0300 131 4500 ex 770493	Tel: 0300 131 4500 ex 770393	
	Email: esht.libraryservices@nhs.net	Email: esht.libraryservices@nhs.net	
Opening Hours	Staffed Monday – Friday 8.30am – 5pm	I	
	24 hour access using your Trust swipe car	rd	
Printing &	Up to 50 A4 copies per week free, then 5	p per sheet . Scanner available.	
Photocopying			
Rescources	<u>OPENATHENS</u>		
	Register for an OPENATHENS Acco		
	Where you can access a range of c		
	For many of our online resources you		
	NHS OpenAthens username and pass		
	If you already have an OpenAthens account		
	but can't remember your details plea		
		同型機會同	
	Visit MYATHENS to explore:		
		967 (259C)	
		三二二二二二二二二二二二二二二二二二二二二二二二二二二二二二二二二二二二二	
	Soored the Library Catalogue	<u> </u>	
	Search the <u>Library Catalogue</u>	<u> </u>	
		国高級	
	On an auch the NUIC I	A STANSON HOLE	
	Or search the NHS Knowledge and	<u>d Library Hub</u>	
	Vou con also required full tout out the	from the library	
	You can also request full-text articles		
	You can also find links to various data	ibases e.g.	
	Medline		
	PsycINFO PubMed		
	rubivieu		
	•		

Sign up to browse and search for journals in **Browzine Other Resources: BMJ Best Practice: BMJ Case Reports: Comorbidities Manager** (On BMA Best Practice) **UpToDate:**

Access e-learning modules on <u>E-Learning for Healthcare</u>



 Anatomy TV – a 3D look at human anatomy, this interactive resource includes 3D models that can be rotated and you can also strip away layers of anatomical detail

Visit the library website for more information.

Printing

You may use the printer in the library for photocopying, scanning and printing. There is a generic userid (RXC-Library4W71) and password is **Conquest01**, for use in the library PCs only. From here you can print your documents and retrieve from the library printer (access code is **5555**). At the printer, there will be a menu showing all documents waiting to be printed from the userid. Just select your document and print. Ask any member of the library staff if you need help.

Printing Documents?

Log onto

RXC-Library 4W71

Password: Conquest 01

ONLY IN THE LIBRARY

Wifi

Sign into NHS WiFi using your NHS Email address. An NHS Email address will not have to sign up again for 365 days.

Note: This is per device.





Download the EOLAS App via your Smart Phone for Medical Knowledge at the point of care.

Revising for Final Exams?

The BMJ website allows you to download up to 10 questions per day. Or for a small fee, you can have unlimited access to exam questions. <u>Medical Student Finals – BMJ OnExamination</u>

Faith Centre and Multi-Faith Prayer Rooms

Eastbourne DGH Chaplaincy Office

Ext: 735472 Tel: 0300 131 5472 3rd floor, purple zone EDGH

Conquest Hospital Chaplaincy Office

Ext: 735308 Tel: 0300 131 5308 2nd Floor Conquest



Pastoral Care

Our Pastoral Fellows (Paul Gosling at Eastbourne DGH and Jolie Wilkinson at Hastings Conquest Hospital) are the first point of call for Pastoral Care for Medical Students.

Paul Gosling	Jolie Wilkinson
 paul.gosling@nhs.net 	 Jolie.wilkinson@nhs.net
- 07971798192	
Dr Naomi Forder (Trust Pastoral Care Lead)	You may also contact "Care First" who offer a
is also available for your pastoral care	confidential, impartial advice and support 24
needs.	hours a day 365 days a year. They are free to
She can be contacted at:	access and through Care First you can contact a
naomi.forder@nhs.net or 735859	number of different services.
(direct line 0300 131 5859)	www.carefirst-lifestyle.co.uk

Harassment and Discrimination

We do not tolerate any discrimination or harassment in our hospitals or in our local communities.

If you have experienced any incident, no matter how small, please reach out to us. A small incident could easily grow into something more serious. Your first point of call is our pastoral fellows (see above). To report a hate crime, contact Sussex Police on 101.

Other useful contacts:

ESHT Disability Network:	esht.disability@nhs.net
ESHT Multicultural Network:	esht.multiculturalstaffnetwork@nhs.net
Faith and Belief Network:	esht.faithandbelief@nhs.net
LGBTQI+ Network:	esht.lgbtqi@nhs.net
ESHT Disability Network:	esht.disability@nhs.net

The Undergraduate Team, the Sub Dean or Undergraduate Administrator are also available and will treat your information with complete confidentiality.

Unfortunately, there may be occasions where an issue may have to be reported back to your medical school. In most cases this will be with your permission but there are some specific instances where confidentiality cannot be observed.

BSMS Students

You can contact the BSMS Student Support Team via email, phone and via MSTeams.

More information and contact details can be found here:

https://studentcentral.brighton.ac.uk/webapps/blackboard/content/listContentEditable.jsp?content-id=3450309-1&course-id=78820-1&mode=reset

KCL Students

FoLSM Student Support now has one mailbox. The email address that you should now use for all student support queries/referrals regardless of programme of study is folsmstudentsupport@kcl.ac.uk https://www.kcl.ac.uk/study-at-kings/student-services

Freedom to Speak Up Guardians (esht.nhs.uk)



Guardians are appointed in every NHS Trust and act independently and impartially to provide advice and support staff at any stage of raising a concern.

The easiest way to get your concern resolved will be to raise it with your line manager. If you feel unable to raise your concerns through your reporting lines you can raise concerns with your Freedom to Speak up Guardians. The Trust has two Freedom to Speak Up Guardians:

Ruth Agg Mob: 07920 087059

Dominique Holliman Mob: 07812 494704

Email: esh-tr.speakupatESHT@nhs.net

When things go wrong, we need to make sure that lessons are learnt and things are improved. If we think something might go wrong, it's important that we all feel able to speak up to stop potential harm. Even when things are good, but could be even better, we should feel able to say something and be confident that our suggestion will be used as an opportunity for improvement and learning. We are committed to listening to staff and want to make speaking up 'business as usual' for everyone.

Fostering a culture of openness and psychological safety where everyone can feel confident and safe to speak up is critical. We know that the main barriers to speaking up are fear and futility. Fear of what might happen if you speak up; or a belief that nothing will be done if you do. We want to reassure all our colleagues that you will be listened to if you raise a concern.

We have several policies on Safeguarding. Please read them here:

Home | Sussex Safeguarding Adults Policy and Procedures

Student Accommodation Details

Whilst we endeavour to place you on one site at either EDGH or Conquest Hospital (Hastings), for the duration of your placement, due to the location of some of our clinical services, it may be necessary for some of your placement to be on both sites.

All Eastbourne students will stay off site, in Welkin Residences. See further information on page 13. On-Site accommodation at Eastbourne will only be available for "On Call" duties.

All Hastings BSMS Yr 3 and 4 students will stay off site with Roost. See further information below.

For Onsite Accommodation Only,

	Conquest Hospital
Collection of keys	Monday – Friday (8am – 4pm), keys to your accommodation can be collected from
,	the Accommodation Office in
(If you lose your	43 – 70 Oast House Close.
key there is a £25	After 4 pm on Friday and over the weekend, keys can be collected from the 'Porter's
charge for a	Lodge.' Level 3, main entrance to hospital past 1066 café and the shop.
replacement.)	
replacement.	
Parking Permit	Parking permits will be issued with your accommodation keys.
	Permits must be displayed at all times
Type of	Each flat has 5 bedrooms with shared kitchen, lounge with TV and bathroom
accommodation	facilities. Candles or Tea lights are NOT allowed in the accommodation.
Accommodation	Katherine Watts (14) 8001
Officer	43 - 70 Oast House Close
	08:00 – 16:00 Mon – Fri.
	Email: esht.accommodationconquest@nhs.net
	Emergency mobile is 07814145419.
Laundry Room	A communal laundry room is available in blocks 43-70 and 82-121
	Please contact accommodation officer.
Facilities	Rooms are furnished with bed, bedside cabinet, chest of drawers, wardrobe, desk &
	chair. Linen (sheets and blankets), bedding & towels are provided. Kitchen with
	cooker, microwave, fridge, freezer, kettle, iron/ironing board, toaster, pots, pans,
	crockery and cutlery.
Internet Access	NHS Wifi is available in most rooms on both sites.
	Please log in using the temporary NHS email address that you will receive upon
	induction and log in as staff to access the Wifi in accommodation.
Maintenance	Report any maintenance issues ASAP on 0300 131 5642 Email:
	esht.accommodationconquest@nhs.net
	Please also cc Julie Deeprose/Mauricio Lomba:
	julie.deeprose@nhs.net/mauricio.lomba@nhs.net
GP Surgeries:	Station Plaza Health Centre, Station Approach, Hastings, East Sussex, TN34 1BA
	Tel 01424 464756.

Hastings Students BSMS Y3 & Y4 offsite accommodation: Roost

	Conquest Hospital
Accommodation For Year 3 and 4 BSMS Medical Students	BSMS Year 3 and 4 students attached to Conquest Hospital, Hastings, will stay in the accommodation provided in Hastings Town Centre. Accommodation is provided by Roost: Roost Palace Court White Rock Hastings TN34 1JP Roost will contact you with moving in instructions. If you have any queries please contact Medical Education.
Location of Accommodation And Parking	Accommodation is situated 1 minute walk to the Town centre and 5 minutes' walk to the Bus Station (next to the Train Station), although buses do run from outside the accommodation buildings. Parking in Hastings for Offsite Accommodation Most on road parking is permit only during certain times of day. There is some limited free on road parking on the road behind the White Rock Theatre on the Right hand side facing the sea. There are a range of pay and display car parks. Parking Permits If you would like to apply to see if you are eligible for a temporary parking permit/season ticket, please apply to Hastings Borough Council at https://www.hastings.gov.uk/parking/seasontickets_permits/apply
Emergency & All Maintenance Issues (Big or Small)	It is important to please contact Roost and also the Medical Education Team at the Conquest if you have any maintenance issue with your accommodation, even if you think that it may be trivial. We cannot help you if you don't tell us if there is a problem. Please call Roost on 07956201549 if you have an emergency If you have a maintenance issue please email: maintenance@theroostgroup.com and cc Julie Deeprose/Mauricio Lomba: julie.deeprose@nhs.net/mauricio.lomba@nhs.net
Public Transport	Train timetables available at www.nationalrail.com or www.thetrainline.com The nearest train station is Hastings, which is in Hastings Town Centre. Busses run regularly from the station up to the hospital. Buses are run by Stage Coach at www.stagecoachbus.com . Buses that run regularly from the hospital from the train station include 100, 321, 323, 329A. Bus 321 leaves from the pier and runs to the Conquest Hospital.

Facilities in Lounge	Sofa; Dining table and chairs; TV
Facilities in Kitchen	Fridge freezer; Cooker and oven; Microwave; Toaster; Kettle; Cutlery; Crockery; Pots and pans; Utensils; Mugs and glasses Bin
Facilities in Bedroom	Double bed; Wardrobe with drawers and mirror; Desk and desk chair Duvet, pillows x 2, base sheet and covers 1 x hand towel; 1 x bath towel Bin
Miscellaneous	Vacuum cleaner; Mop and bucket; Dustpan and brush
WiFi	Free WiFi is provided in this accommodation.

Eastbourne Students, all years

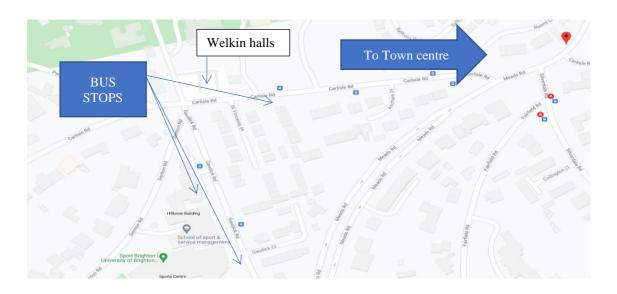
	Eastbourne District General Hospital
Accommodation For all Medical	All medical students attached to EDGH, will stay in:
Students	Welkin Residences,
	Gaudick Road
	Eastbourne, East Sussex, BN20 7SH
	All rooms have an ensuite shower room.
	See separate brochure for more information.
Location of Accommodation	See the brochure for location of Welkin Residences and how to get to Eastbourne DGH.
Emergency & All Maintenance Issues (Big or Small)	It is important to please contact the accommodation officer and also the Medical Education Team at the EDGH if you have any maintenance issue with your accommodation, even if you think that it may be trivial. We cannot help you if you don't tell us if there is a problem.
Public Transport	Bus Routes https://www.stagecoachbus.com/
Facilities	A duvet, pillow and the associated bedding plus a bath towel, toilet rolls and some basic cleaning bits in the bathroom – sponge, squeegee, spray cleaner and a toilet brush.
	The kitchen has a basic catering pack, plates, cups, glasses, cutlery, cooking utensils, frying pan, saucepans, tea towels, cloths, washing up liquid and all the usual equipment - kettle, toaster, microwave.
	See the brochure for further information on what is provided.
WiFi	Free WiFi is provided in this accommodation.

Public Transport

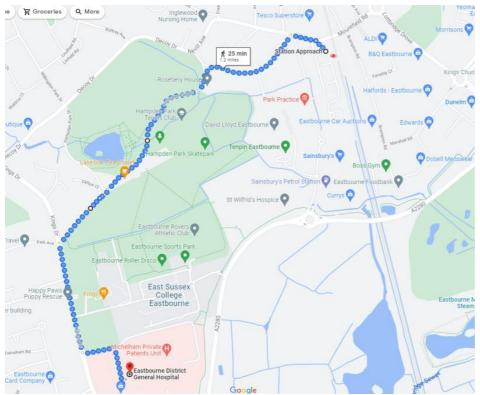
If you are staying in Welkin Residences in Meads, Eastbourne, the hospital is located about 2.5miles distant.

BUSES

You may catch a number 3 or 4 bus to the town centre and then a LOOP bus to Eastbourne District General Hospital (EDGH).



TRAINS



Hampden Park station is about one mile from the hospital and it is quite a pleasant walk through the park. There are several other routes you could take.

The main Eastbourne
Station is about 1.5 miles.
Although all trains stop at
Hampden Park, some stop
on the way into
Eastbourne and other
stop on the way out.
Please check if your train
stops at Hampden Park
on the way into
Eastbourne, as you may
have to wait 10 minutes
or so for the train to
depart.

BSMS Travel Policy

Please check it carefully, as you may not be entitled to claim travel from Brighton University to Eastbourne or Conquest hospital. This policy can be found on our website:

https://www.esht.nhs.uk/medical-education/wpcontent/uploads/2022/02/BSMS-Student-Travel-and-Accommodation-Policy-2021-22-FINAL-accessible-2.pdf

Surgery at Conquest Hospital

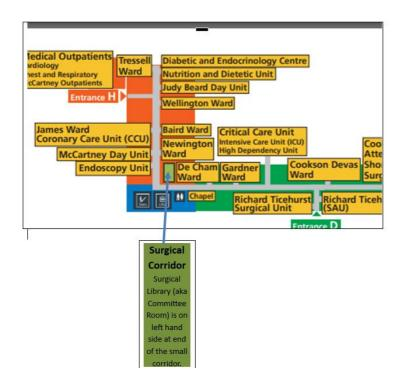


If your placement requires you to attend Surgery, you should report to the surgical handover **at 8am** in the surgical library, (Surgery Department)
Conquest Hospital.

You should let them know you are students - and a plan will be made for you.

Should you arrive late, you should go directly to SAU and wait there for the team to come to SAU after the morning handover.

Please also refer to the larger Hospital map at the back of this booklet.



Useful Information

Accident at work	Report any accident to your supervisor or nurse. You will be required to complete an accident report form, available from Ward Clerks at the nursing
	stations.
Emergency	2222 for all emergencies including Fire, Cardiac Arrest and security.
	How to Deal with Personal Attack or Threat:
	You must dial internally 2222
	Always leave the scene where possible, if not;
	Call for help from someone in the vicinity.
	Sound personal attack alarm if available.
	Encourage the person to stop whatever they are doing.
	Encourage them to put down the weapon or instrument they have and try to
	prevent them from obtaining any others.
	Continue to talk to the person until assistance is available.
Fire	A continuous alarm will be heard in the area affected and an intermittent alarm sound will be heard only in the zones adjacent to the risk area.
	If you discover a fire, raise the alarm by breaking the insert of a RED fire alarm call point and dial switchboard on the internal emergency number (2222) to confirm the location. In the event of an actual fire do not attempt to tackle it but close doors and if
	possible close all windows as you leave.
	Make sure your escape route is clear at all times. In areas such as OPD or A&E it is important to know the exit routes from the building and the location of the external assembly area.
Needles and	Never leave sharps lying around, place in sharps container.
Sharps	Sharps should not be passed from hand to hand.
·	 Request assistance when taking blood from or giving injections or infusion therapy to uncooperative patients. Do not re-sheath needles.
Occupational Health Services	• Staff are available Monday to Friday between 9.00 a.m. and 4.30 p.m. There are open clinics for immunisations at EDGH on a Thursday morning between 0930 and 1230 hours and via appointment for Hastings (ext 8357).
Sharps injury	 Any skin puncture should be encouraged to bleed and washed liberally with soap water.
	 Splashes into eyes or mucous membranes should be irrigated with running water.
	 If during office hours report directly to Occupational Health for treatment/advice or to the Emergency Department if out of hours and at weekends.
	 Complete an accident/incident form. The aim must be to complete a risk assessment and administration of PEP for HIV as soon as possible or administration of HBV prophylaxis (when Indicated) within 48 hours of initial report of the incident.

Guidelines

Andi Dulluina	Examples of Bullying are:
Anti-Bullying	Examples of Bullying are:
Policy	Derogatory remarks or public criticism, insensitive jokes or pranks.
"DON'T SUFFER	Insulting or aggressive behaviour.
IN SILENCE"	Ignoring or excluding an individual.
	Constantly under valuing effort.
	 Inappropriately monitoring everything an individual does.
	Being excessively critical.
	Withholding information.
	Teaching by humiliation
	Unrealistic demands
	Complaints can be made to your Line Manager / UG Admin and will be viewed
	seriously and treated confidentially. Counselling will be provided if necessary.
Attendance	You should be here until the last Friday of your rotation unless otherwise stated
	by your Medical School. If you do leave early without such permission the
	Undergraduate Administrators are required to inform the Medical School
	accordingly.
Confidentiality	Confidential information about patients must not be divulged to any person
	except with the express authority of the Trust. Unauthorised breaches of
	confidentiality will result in disciplinary action and may also result in a civil action
	of damages
Infection control	Alcohol gel, available at every bedside, must be used before entering wards and
	after contact with every patient.
	Bare below elbows
	 Remove wrist watches and jewellery (with the exception of wedding
	rings), prior to using alcohol gel or washing their hands
	Ties should be tucked in
Medical Records	Record keeping must be accurate, legible, comprehensive, contemporaneous and
ivicalcal necolus	unambiguous. Detail what happened, when, why, to whom and by whom and
	accessed only by authorised personnel at all times.
	accessed only by dutilotised personner at an times.

You must not:

- Initiate, alter or stop treatment of a patient on your own diagnosis.
- Prescribe or request diagnostic investigations without supervision.
- Take part in obtaining or witnessing a patient's signature for consent to treatment.
- Take history, examine or treat a patient without his/her prior informed consent.
- Hold your FY1 or FY2's bleep under any circumstances
- Perform EPPs

Drugs

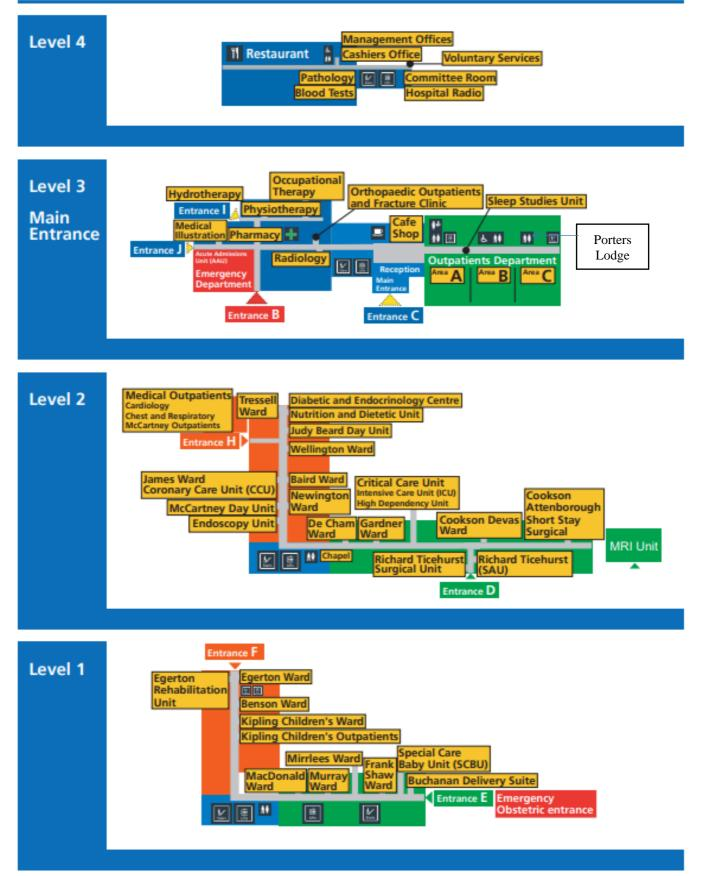
The Trust has ZERO tolerance to the possession, use and dealing of illegal or illicit substances. If a person is known to be in possession of or using or supplying any illegal or illicit substance on Trust premises, the University will be informed and possibly the police.

Smoking and vaping is also forbidden on any Trust premises, including off-site accommodation.

Conquest Hospital Map

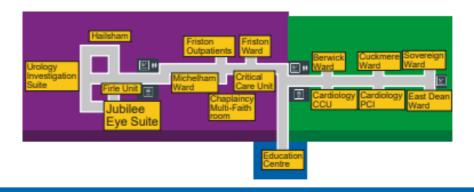


Conquest Hospital Map

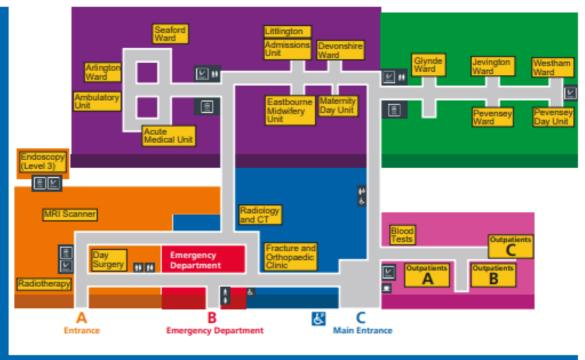


Eastbourne DGH Map





Level 2 Main Entrance



Level 1



Wards at Eastbourne DGH

Ward Name	Specialty	Level
Berwick	Endo and Cardio	3
Acute Medical Unit	AMU	2
CCU	Cardiology	3
Cuckmere / Michelham	Gastroenterology	3
East Dean and Sovereign	Stroke	3
Michelham/Hailsham	Urology	3
Pevensey	Haematology / Oncology	2
Urology Investigation Suite	Urology	3
Jevington	Rheumatology	2
Westham	Respiratory	2
Arlington	Elderly Care	2
Seaford / Litlington	Elderly Care	2
Friston ward	ENT	3
Friston Outpatients	Paediatrics outpatients	3

Wards at Conquest

Ward Name	Specialty	Level
Egerton & Benson	T&O	1
Kipling	Paediatrics	1
MacDonald	Elderly- age over 75 frailty	1
Murray	Antenatal and Acute Medical	1
Mirlees	Early Pregnancy and Emergency O&G	1
Frank Shaw	O&G - Postnatal	1
Buchanan Delivery Suite	O&G	1
SCBU	Special Care Baby Unit	1
Judy Beard Day Unit	Adult Oncology & Haemotology	2
Tressel	Elderly	2
Newington	Elderly- Medical assessment ward for frailty,	2
	Dementia and Chronic Conditions	
Baird	Acute Medical/Respiratory	2
James Ward and CCU	Cardiology	2
Wellington	Gastroenterology & Bariatric	2
De Cham	Acute Medical & Gastro	2
Gardner	Abdominal/Breast & General Surgical	2
Cookson Devas	General Surgical Ward	2
Cookson Attenborough	Short Stay Surgical	2
Richard Ticehurst	SAU- Emergency assessment of surgical patients	2

Parking:

Parking availability on both sites is very limited and is on a first come first served basis. Parking is chargeable for staff who are required to display a parking permit. Please don't park in visitor parking areas or you will be charged the going rate for visitor parking. As a medical student you can park for free but please park in staff parking areas and also you just need to display a Medical Student Parking Permit (next page) and display it clearly on your dashboard. If you are staying in onsite accommodation at the Conquest you are entitled to use the accommodation parking and you won't need to display student parking permit.

Car Parking Slip: Print and Display in your Car



Medical Student

DISPLAY THIS SLIP	Conquest and Eastbourne DGH
NO PAYMENT REQUIRED	
AUTHORISED BY (Parking Office):	Tel: 772021
E Nicholas	
Car Make / Model / Colour	REG NO:
Start Date for Student parking:	Last Date for Student parking:

THE CAR PAKING TEAM ARE AWARE OF THIS VEHICLE

Leaving ESHT

We hope you have enjoyed your time with us and found the learning experience very worthwhile.

But before you go

Please remember to return your student swipe cards to avoid a £10 fine.

Thank you.



We are desperately short of swipe cards.

Each card costs the Trust £10.

We have asked you to sign an agreement when you first started to say you will return your swipe cards to avoid a £10 fine.

Please remember to return your card to the Medical Education Office before you leave. Thank you.

With all our very best wishes for a happy and successful future.





QR Code to our webpage for Medical Students:



Or visit our webpage here:

www.esht.nhs.uk/medical-education/programmes/medical-students/