
Patient information



Hearing Aid Instructions: GN ReSound UP967

Your hearing aid(s)




Your hearing aids have been set up:


- ☐ With programs for different listening environments
- As fully automatic. The hearing aid will automatically adjust the sound it provides in response to the environment

Identifying the left and right hearing aid

Inside the battery compartment is a red or blue dot.

If you find it difficult to visualise the colour markers, please tell the Audiologist as they can suggest alternative identification markers.





Turning the hearing aid on and off

Shut the battery drawer to turn the hearing aid on.

Open the battery drawer to turn the hearing aid off.

Remember to open the battery drawer when you are not wearing the hearing aid.





Changing the hearing aid battery

Each hearing aid requires a size 312 battery.

Each battery will last approximately 10-12 days. The hearing aid will give warning beep when the battery needs changing.

Remove the brown sticker from the positive side of a new battery.

The positive side is shiny and engraved with three dimples and a plus sign.



Insert the battery with the positive side facing upwards.





Hearing Aid Programs

Your hearing aid(s) has been set up with different programs: YES / NO

Your hearing aid(s) will switch on in program 1.

Pressing the program button will switch the hearing aid to the next program.

Your hearing aids are wirelessly linked, so changing the program on one aid will automatically be copied to the other aid without you having to touch it.

Your hearing aid(s) has the following programs:

 Program 1
 '1 beep'.

 Program 2
 '2 beep'

 Program 3
 '3 beeps'

 Program 4
 '4 beeps'



Press on the program button to change the program

Audiology Department Contact Details

Telephone number: 0300 131 5679 **Email:** esht.audiology@nhs.net

Important information

This patient information is for guidance purposes only and is not provided to replace professional clinical advice from a qualified practitioner.

Your comments

We are always interested to hear your views about our leaflets. If you have any comments, please contact the Patient Experience Team – Tel: 0300 131 4731 (direct dial) or by email at: esh-tr.patientexperience@nhs.net

Hand hygiene

The trust is committed to maintaining a clean, safe environment. Hand hygiene is very important in controlling infection. Alcohol gel is widely available at the patient bedside for staff use and at the entrance of each clinical area for visitors to clean their hands before and after entering.

Other formats

If you require any of the Trust leaflets in alternative formats, such as large print or alternative languages, please contact the Equality and Human Rights Department.

Tel: 0300 131 4434 Email: esh-tr.AccessibleInformation@nhs.net

After reading this information are there any questions you would like to ask? Please list below and ask your nurse or doctor.

Reference

The following clinicians have been consulted and agreed this patient information: lan Woodward (Service Manager)

The Clinical Specialty/Unit that have agreed this patient information leaflet: Audiology Department

Next review date: November 2025

Responsible clinician/author: Ian Woodward (Service Manager)

© East Sussex Healthcare NHS Trust – www.esht.nhs.uk