

# **CONTENTS**

02 - 03	IS THIS PLAN FOR ME?
12 - 25	SECTION I: GET READY TO GO
20 - 23	Keep a food diary
24 – 25	Set yourself SMART goals
26 - 37	SECTION 2: HOW THE PLAN WORKS
30 - 31	The eatwell plate
34 – 35	Know your portions
38 - 81	SECTION 3: YOUR WEIGHT LOSS PLAN
42 - 47	Fruit and vegetables
48 - 51	Bread, rice, potatoes, pasta and other starchy foods
52 - 57	Milk and dairy foods
58 - 61	Meat, fish, eggs, beans and other non-dairy sources of protein
62 - 63	Spreading fats, oils, dressings and sauces
64 - 71	Foods and drinks high in fat and sugar
72 – 75	Eating plan
82 - 93	SECTION 4: STRATEGIES FOR SUCCESS
85 - 87	Make small changes
90 - 91	Emma's story
94 - 107	SECTION 5: TRACK YOUR PROGRESS
98 - 99	Rif's story
100 - 101	Progress chart
104 - 105	Pam's story

#### WHY IS YOUR WEIGHT IMPORTANT?

Coronary heart disease is the UK's single biggest killer.

Being overweight or obese increases your risk of coronary heart disease.

The British Heart foundation (BHF) wants to help you fight back.

Research shows that reaching and keeping to a healthy weight can cut your risk because it helps prevent and manage conditions like high blood pressure, high cholesterol, and type 2 diabetes that put you at greater risk of coronary heart disease.

So now it's down to you.



#### 04 - 05 IS THIS PLAN FOR ME?

Everyone can benefit from eating well and maintaining a healthy weight. This guide focuses on losing weight, so it's been specially designed for adults with a body mass index (BMI) of 25 or more.

You can work out your BMI using the chart on page 07 or online at **bhf.org.uk/bmi** 

If you want and need to lose weight, then this plan is for you.

#### Why use this plan?

Research shows that losing weight steadily and gradually is the safest way, and the weight is much more likely to stay off than if you lose it quickly.

This plan is not a 'diet' – something restrictive and very short-term which doesn't work in the real world. It's a weight loss plan for life that will help you combine the healthiest foods into a balanced diet that suits you.

This plan is flexible, and there are no strict rules. You won't have to count calories, or even cut out your favourite foods. Instead you'll use the portion size guide to help you keep to the recommended amount of calories you need.

The portion guides in section 3 show you the portion sizes of common foods, making it easy to eat well and choose a balance of the foods you enjoy and include things like chocolate, crisps and cakes as a treat now and then.

Not only will losing weight improve your health, we hope that meeting your weight loss goals will mean you'll feel great and get more out of life.

This plan is not suitable for children and young people or pregnant women, and if you suffer from any medical condition you should always ask your GP before starting a weight loss plan.

#### THIS BOOKLET WILL:

- help you identify the changes you need to make to lose weight and keep it off
- give you all the information you need to get the nutrients needed for good health and enjoy your food at the same time
- support you to achieve a gradual weight loss of I-2 pounds (0.5 – I kg) a week
- give you the information you need to plan changes you can stick to – with simple tips and easy ideas to put it all into practice.

Changing habits takes determination. But we know you can do it and that it will make a real difference to your health, and your future.

#### 06 - 07 **DO I NEED TO LOSE WEIGHT?**

Medical professionals use a measurement called body mass index (BMI), to work out which of four categories you fall into – underweight, ideal weight, overweight or obese. Your BMI is calculated using your weight and height measurements.

If you're in the overweight or obese categories, you are at increased risk of a number of health conditions, including coronary heart disease. By losing and maintaining a healthy weight you can help reduce your risk and manage some existing health problems.

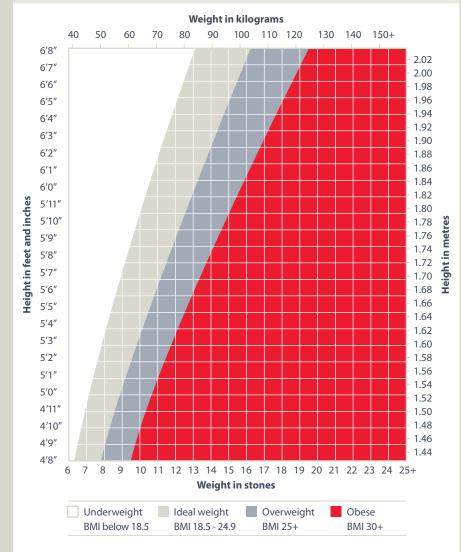
Our online BMI calculator is a quick and easy way to check your BMI – go to bhf.org.uk/bmi

# The BMI is a useful measure, but remember it is only a guide and it does have some limitations:

- it is only for adults over 18
- it doesn't apply to pregnant women
- the thresholds for the categories differ slightly with gender and race
- it doesn't take into account adults with a very athletic build (e.g. professional athletes) because muscle weighs more than fat.

Talk to your doctor or practice nurse if you have any questions about your BMI.

#### **BMI INDEX CHART**



## To work out your BMI

- Find your weight across the top or bottom of the chart and then follow the straight line up or down until you find your height on the left or right.
- Put a mark where the two lines meet and this will show you which weight category you are in.

#### 08 - 09

#### **ARE YOU A HEALTHY SHAPE?**

As well as checking your BMI it is also important to measure your waist size. Your shape, as much as your weight, can affect your health risk. Fat around your middle can increase your risk of getting heart disease, cancer and type 2 diabetes. That's because these fat cells produce toxic substances that cause damage to your body.

You can work out if you're at increased risk by simply measuring your waist. Find the bottom of your ribs and the top of your hips, and measure around your middle at a point mid-way between these. For many people this will be at the level of the tummy button. Remember not to breathe in!

	Increased risk	Severe risk		
Men (white European)	Over 94cm (37")	over 102cm (40")		
Men (African-Caribbean, South Asian and some other minority ethnic groups)	_	over 90cm (35.5")		
Women (white European)	Over 80cm (32")	over 88cm (35")		
Women (African-Caribbean, South Asian and some other minority ethnic groups)	-	over 80cm (32")		

# Why are there different measurements for people of different ethnicities?

Research shows that if you're South Asian, African-Caribbean, Black African, Chinese, Middle Eastern or have parents of two or more different ethnic groups, you may be at increased risk of some health conditions at a lower BMI than people from white European backgrounds. This means the measurements that indicate severe risk are lower for people from these groups.

# 'Making some changes has helped me feel young again. I've lost 6cm off my waist and I can fit into trousers I haven't worn for years.'

Rif lost 13lb and 6cm off his waist

#### **10 - 11 YOUR STATS**

# Fill in your details below so you have a record of where you are starting from

Date:
My BMI:
My waist measurement:
My current weight:
My BMI category:
My risk level: (based on your waist measurement)

If your BMI and waist circumference indicate that you are overweight and/or at increased risk, don't panic – making simple changes to your lifestyle can help you lose weight, and this plan will support you to do that.

#### What weight should you aim for?

While you might have an 'ideal weight' in mind, a little goes a long way when it comes to weight loss. Research has shown that losing 5-10% of your body weight can have big benefits in terms of your health. It's also important to set realistic targets as you go along, and 5-10% of your present weight is a great short-term target for weight loss.

This doesn't mean that you can't or shouldn't lose more than 10% of your body weight. Once you have achieved the initial weight loss, you should look at your goals and take 10% of your new body weight to make that your new goal. As you progress on your weight loss journey you can continue to aim for a 10% weight loss to achieve a healthy weight.

#### **TARGET WEIGHT LOSS**

Fill in your weight loss targets below – aiming for a 5-10% loss over the next 3-6 months.

(To work out 5% weight loss divide your weight by 20, to work out 10% divide it by 10)

5% weight loss target:	
10% weight loss target:	

#### Some benefits of 10% weight loss

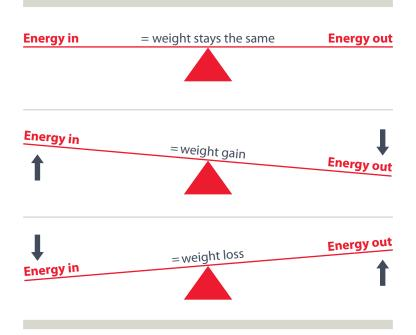
- It will help lower your blood pressure and blood cholesterol levels – which will reduce your risk of coronary heart disease and stroke.
- You'll reduce your risk of diabetes or, if you have diabetes, you'll be able to control it better.
- You'll become more mobile, reduce breathlessness, and there will be reduced strain on your joints which should improve any back and joint pain.
- It may help improve your fertility, and for women may reduce period pain.
- It can help improve your mood and self-esteem.



#### 14 - 15 UNDERSTANDING WEIGHT GAIN

To understand how weight gain and loss works, it can be helpful to think about your body as a balance of energy in and energy out. You take in energy through the calories in your food, and then you burn this energy off through your daily routine – through things like walking, shopping and going to work.

To stay the same weight, your energy in and energy out need to be the same. Weight gain happens when you take in more energy than you need.



So to lose weight, you need to tip the balance by taking in less energy and by burning more energy up. This means reducing your food intake and increasing your levels of physical activity.



#### **BEFORE YOU START...**

Losing weight can be hard, and managing your weight will need to be a lifelong commitment. The habits that have led you to become overweight took time to develop, so changing to healthier habits will take time too.

Before you start your weight loss journey, it's important to make sure you're feeling positive and prepared for the challenge. Identifying things that did and didn't go well in the past can help you plan for the future.

What factors do you think led you to gain weight?
Was your weight gain linked to a particular time in your life – for example, having children, stopping work, giving up smoking?
What do you think has helped you to lose weight in the past?

# 16 - 17

Think about the last time you were able to lose weight. What was different between then and now? For example, did you have someone to support you, were you more active, did you have less opportunity to snack between meals?
If you lost weight, then put it back on, what do you think caused you to regain weight? How quickly did the weight come back on again?
Why do you think you have found it difficult to stick to changes in your eating and activity patterns?
What have you learned from previous weight loss attempts that can help you stick with eating or activity changes this time?

# **FACING THE CHALLENGES**

It can be easy to focus on the positive things that can come from losing weight such as buying new clothes, feeling great, and having more energy. But often there is a cost too – to lose weight you might need to change things that you enjoy or have been doing for a long time, like eating less than others around you or changing your schedule to do more activity.

Thinking about the advantages and disadvantages realistically will help you predict the things that might make your plans difficult to stick to. This way you can think ahead and find ways to overcome them.



# 18 – 19 Take some time to think about and write down the advantages and disadvantages of making changes to your lifestyle.

Making changes to my lifestyle	
Advantages	Disadvantages
e.g. better heart health, more energy for family life	e.g. hard work, miss out on meals out

Now think about what it would be like if you didn't change anything and stayed the same weight

Not making any changes to my lifestyle								
Advantages	Disadvantages							
e.g. eat what I like, don't have to plan	e.g. putting health at risk, feel tired all the time							

Hopefully the advantages of changing will outweigh the disadvantages, but think about what could help you overcome the challenges you'll face and jot down your ideas below:

How I'll overcome my challenges	

# 'The hardest thing was just trying to stay dedicated -I knew that unless I kept going, I wasn't ever going to get there. I took it step by step.'

Marchello lost 9st 7lbs



# 20 - 21 KEEP A FOOD DIARY

Filling out a food diary can be an extremely useful tool to help you control your weight. The thought of writing down what you eat may seem daunting. However, while it may be unnerving to see everything you've eaten, facing up to reality means you've already won half the battle.

Your food diary will help you identify what changes you need to make to your diet and will reveal patterns in your eating that you may not have noticed before. This can help you succeed in your weight loss plan – for example if you can identify what times of day you are more likely to want something to eat, you can plan to have healthy snacks or meals on hand, or plan activities to help distract yourself from snacking on foods high in fat or sugar.

To keep your food diary, use the table on the following page to write down everything you eat and drink throughout the day. Don't worry about what the results look like. Just be honest with yourself and you will be taking the first steps to losing weight for your health.

For guidance on what foods fit in which groups, see section 3.

FOOD DIAF	FOOD DIARY Download and print out more diary sheets at bhf.org.uk/factsnotfads							
Day of the week	Meal/time of day	What I ate/drank	Food groups. Tick all that apply			all that	apply	Comments e.g. where I was.
	,		Fruit & veg	Starchy	Meat, fish, eggs	Milk and dairy	High in fat/sugar	e.g. where I was, how I was feeling

Once you've completed the food diary, use it to see which areas you need to work on. Look out for any habits you have fallen into – for example do you eat more snacks when you are stressed, or do you forget to have breakfast or your fruit and veg at weekends?

#### 24 - 25 **SET YOURSELF SMART GOALS**

Once you've decided what changes you need to make to your diet and feel ready to make them, set yourself some goals. Goals help you focus on making realistic changes that will make a real difference to you. When setting your goals make sure they are S.M.A.R.T.

### **Specific**

Be clear about the change you are making. Don't just say "I'm going to eat less" think about exactly how that will happen. Are you going to reduce your portion sizes, cut down on snacks or change what you drink?

#### Measurable

You should be able to measure your success. So decide how many of your snacks you are going to cut out or what you will have for breakfast each day. By making your goal measurable, you'll be able to check whether you've been successful in making the change.

#### **Achievable**

Be realistic about the changes you plan to make. You're more likely to succeed if you make small, gradual changes rather than trying to do everything at once. So start with the key areas you need to work on and build up from there.

#### Relevant

Make sure your goals focus on what you really need to change. Your food diary will help you pick out the most important areas to work on.

### Time-specific

Write down when or how often you will make the change. Write down when you want to have achieved the change. This will make it easier for you to work out if you have achieved your goal.


Now you are ready to make some healthy changes to your eating habits and have set your goals you can move on to your weight loss plan.	WRITE YOUR S.M.A.R.T. GOALS IN THE SPACE BELOW:
Now you are ready to make some healthy changes to your eating habits and have set your goals you can move on to your weight loss plan.	
Now you are ready to make some healthy changes to your eating habits and have set your goals you can move on to your weight loss plan.	
Now you are ready to make some healthy changes to your eating habits and have set your goals you can move on to your weight loss plan.	
Now you are ready to make some healthy changes to your eating habits and have set your goals you can move on to your weight loss plan.	
Now you are ready to make some healthy changes to your eating habits and have set your goals you can move on to your weight loss plan.	
Now you are ready to make some healthy changes to your eating habits and have set your goals you can move on to your weight loss plan.	
Now you are ready to make some healthy changes to your eating habits and have set your goals you can move on to your weight loss plan.	
Now you are ready to make some healthy changes to your eating habits and have set your goals you can move on to your weight loss plan.	
Now you are ready to make some healthy changes to your eating habits and have set your goals you can move on to your weight loss plan.	
Now you are ready to make some healthy changes to your eating habits and have set your goals you can move on to your weight loss plan.	
Now you are ready to make some healthy changes to your eating habits and have set your goals you can move on to your weight loss plan.	
Now you are ready to make some healthy changes to your eating habits and have set your goals you can move on to your weight loss plan.	
Now you are ready to make some healthy changes to your eating habits and have set your goals you can move on to your weight loss plan.	
Now you are ready to make some healthy changes to your eating habits and have set your goals you can move on to your weight loss plan.	
Now you are ready to make some healthy changes to your eating habits and have set your goals you can move on to your weight loss plan.	
Now you are ready to make some healthy changes to your eating habits and have set your goals you can move on to your weight loss plan.	
Now you are ready to make some healthy changes to your eating habits and have set your goals you can move on to your weight loss plan.	
Now you are ready to make some healthy changes to your eating habits and have set your goals you can move on to your weight loss plan.	
Now you are ready to make some healthy changes to your eating habits and have set your goals you can move on to your weight loss plan.	
Now you are ready to make some healthy changes to your eating habits and have set your goals you can move on to your weight loss plan.	
Now you are ready to make some healthy changes to your eating habits and have set your goals you can move on to your weight loss plan.	
Now you are ready to make some healthy changes to your eating habits and have set your goals you can move on to your weight loss plan.	
Now you are ready to make some healthy changes to your eating habits and have set your goals you can move on to your weight loss plan.	
	Now you are ready to make some healthy changes to your eating habits and have set your goals you can move on to your weight loss plan.



# 26 - 27 **SECTION 2: HOW THE PLAN WORKS**

'It's important to find ways to feel strong in yourself. Concentrate on doing it because you're the one who wants to do it.'

Pam lost 3st



#### 28 - 29 THE PRINCIPLES OF SUCCESS

To help you lose weight, you need to take in less energy, and burn more energy up. This means you need to eat fewer calories. However, cutting down the quantity of food you eat is a difficult change to make and doing it the wrong way – for example by skipping meals – can be bad for you.

To make it easier for you to succeed in cutting down your calories and losing weight, there are three key areas you'll need to work on:

- getting a healthy balance of food
- · cutting down on the quantity you eat
- keeping to a regular eating pattern.

By keeping to these principles and following the weight loss plan, this should help you achieve a gradual weight loss of 1-2 pounds (0.5-1kg) per week.

There may be some weeks when you lose more weight than this and other weeks where your weight may stay the same or go up. There can be many reasons for this – being unwell, a special occasion, water retention or being more active – but by tracing everything you will be able to look back and see why this may have happened.

'I've made changes at this time of my life and it feels great.'

**Vivinne lost 2st** 

#### **WOULDN'T A DIET HELP ME LOSE WEIGHT QUICKER?**

Diets that promise quick and easy weight loss are best avoided. You may get results fast, but they are often difficult to follow in the long term so you give up, regaining the weight as quickly as it came off.

Many fad diets involve avoiding certain food groups and may not provide all the nutrients your body needs. While any weight loss will require a change to your eating habits, it shouldn't mean missing out on nutrients.

Fad diets are diets that tend to:

- promise a quick, easy fix with rapid weight loss
- suggest that certain foods 'burn fat'
- promote the eating of just one or two foods
- have lots of rules about how to eat, such as the times of day you should eat
- sound too good to be true.

#### 30 - 31 GETTING A HEALTHY BALANCE OF FOOD

Eating and drinking fewer calories doesn't mean that you have to count calories or even cut out food. Healthy eating for weight loss means eating the right **balance** of food, but also the right **amount** of food.

The best way to understand it is to think of foods in food groups. We need more foods from some food groups and less from others – but you don't need to give up any single food or drink completely. You should choose to eat mainly healthier foods that you enjoy, but it is fine to have a treat now and again.

The eatwell plate opposite shows the types and proportion of foods you need to eat to achieve a well-balanced and healthy diet. It covers everything you eat during the day including snacks.

For a balanced diet you should try to eat:

- plenty of fruit and vegetables
- plenty of bread, rice, potatoes, pasta and other starchy foods choose wholegrain varieties whenever you can
- · some milk and dairy foods
- some meat, fish, eggs, beans and other non-dairy sources of protein
- just a small amount of foods and drinks high in fat and/or sugar.

You don't always need to get the balance perfect at every meal, but try to get it right over a longer time such as a whole day or week and try to choose foods that are lower in fat, salt and sugar when you can.

Eating with the proportions of the eatwell plate in mind will ensure you get the right balance of vitamins and minerals as well as starch and fibre, while keeping fat and sugar down. This will not only help you keep your weight down, but also reduce your risk of coronary heart disease, some cancers, and dental problems.


#### THE EATWELL PLATE

Use the eatwell plate to help you get the balance right. It shows how much of what you eat should come from each food group.



Public Health England in association with the Welsh Government, the Scottish Government and the Food Standards Agency in Northern Ireland (Scottish Government) and the Food Standards (Scottish Govern

© Crown copyright 2013



## 32 - 33 CUTTING DOWN ON HOW MUCH YOU EAT

Even if you think you are already eating very healthily, it may be that your portions are too large, which means you will be taking in more calories than you are using up, resulting in weight gain. This weight loss plan will help you manage the quantity, as well as the type of food that you eat

Everyone is different, but to keep their weight the same most adult men need around 2,500 kilocalories (kcal) a day, and most adult women need around 2,000 kcal a day.

National guidelines recommend that for sustainable weight loss, a reduction in calorie intake of about 500-600 kcal a day should be combined with stepping up your physical activity levels.

To lose weight, the average man can eat or drink 1,800 kcal a day. The average woman can eat or drink 1,500 kcal a day to lose weight.

Your calorie intake includes all your food and drink and should be based on the food groups from the eatwell plate. This weight loss plan will help you achieve the right number of calories a day by eating a certain number of portions of different types of food.

#### How many calories should I be eating?

If you normally eat a lot more than the recommended amount of calories you may find it hard to cut back to our suggested calorie limit and number of portions straight away.

You can use your food diary on page 22 to work out how many portions from each food group you are currently having. If you're eating many more than the recommended number of portions, aim to gradually reduce your portion sizes to those recommended in the plan, over a few weeks. If you have any questions about the number of portions or calories you should be eating, talk to a healthcare professional such as your GP, nurse or dietitian.

#### What are kilocalories?

A 'kilocalorie' is another word for what is commonly called a 'calorie'. So 1,000 calories will be written as 1,000kcals.

#### 34 - 35 KNOW YOUR PORTIONS

#### How much is a portion?

With this weight loss plan, you won't have to count calories or weigh out your food. Instead, you just need to use the portion guides in section 3. This shows portions of common foods from all the food groups, so you can just choose as you wish.

Portions are a funny thing. The normal helping of food you have in a meal may contain more than one portion. For example, a sandwich made up of two slices of bread would count towards 2 portions from the 'bread, rice, potatoes, and other starchy foods' group and a bowl of rice may be 2-3 portions.

You'll find guidance on portions of lots of common foods in section 3 of the plan.

#### **CAN I INDULGE?**

Nothing is banned, but foods from the foods and drinks high in fat and sugar group provide a lot of calories with little nutritional benefit, so you shouldn't eat too much of foods from this group. Think of these as foods to be enjoyed occasionally, rather than as everyday necessities.

Although there is a limit to the amount of foods in this group you can have each day, you can save your allowance up over the week if you'd prefer – having none on one day and more on another. Many people find they eat differently at weekends or when eating out, so this way you can keep your indulgences 'up your sleeve' for those times when you really need them!



#### 36 - 37 KEEPING TO A REGULAR EATING PATTERN

Eating regularly can help you achieve your weight loss goals because it helps to ensure you don't get too hungry, meaning you'll be less likely to think about food between meals and less likely to turn to eating high calorie snacks.

Once you get in the habit of eating at roughly the same times each day it will make it easier to control how much you eat.

#### What is my current eating pattern?

You can use your food diary to help identify what your eating patterns are like and ticking the boxes that apply to you below will also help:

I skip breakfast more than once a week	
I have a large lunch and skip dinner	
I regularly miss meals and snack throughout the day	
I have a late breakfast, skip lunch and have a large evening meal	
I don't eat all day and have a large evening meal	

If you are already eating regularly then move on to the next section. If you have ticked one or more of the boxes above, then you need to set some goals so that you can try and eat more regularly.

Beginning the day with a healthy breakfast would be a good start. People who eat breakfast regularly – on at least four or more days a week – are more likely to stay a healthy weight than people who don't. It doesn't need to be a cooked breakfast – a drink and a piece of fruit or a pot of yoghurt is a good start to get you into the habit.

#### **HEALTHY BREAKFAST IDEAS INCLUDE:**

- wholegrain breakfast cereals like porridge with low fat milk or yoghurt
- toast with boiled, scrambled or poached eggs
- toast with baked beans, tinned tomatoes or grilled mushroom
- · bowl of mixed fresh fruit with yoghurt
- you can have breakfast on the go too small boxes of wholegrain cereal, tubes of low fat yoghurt and fruit can fit in a bag or briefcase.





# 40 - 41 A SIMPLE PLAN

This table shows the daily portions of each food group you should aim to eat on the weight loss plan. By using this plan, you'll be getting the right balance of food, and also the right amount of food, and calories, that will help you to lose weight.

It really is as simple as that!

Food group	1,500 kcal (women)	1,800 kcal (men)
Fruit and vegetables	5 or more portions	5 or more portions
Bread, rice, potatoes, pasta and other starchy foods	7 portions	8 portions
Milk and dairy foods	3 portions	3 portions
Meat fish, eggs, beans and other non-dairy sources of protein	2 portions	3 portions
Spreading fats, oils, dressings & sauces	2 portions	3 portions
Foods high in fat and sugar, alcohol	Up to 100 kcal	Up to 200 kcal

# 'I actually enjoy the food I'm eating. The funny thing about not eating so much is you tend to appreciate more what you do eat.'

**Andy lost 1st 7lbs** 



## **42 - 43 FRUIT AND VEGETABLES**



# Eat 5 or more portions a day

About a third of the food you eat should be made up of fruit and vegetables. You should aim to have at least 5 portions of fruit and veg every day.

Research shows that people who eat more than 5 portions of fruit and vegetables a day have a lower risk of coronary heart disease. Fruit and vegetables contain vitamins and minerals which your body needs to keep healthy and they are naturally low in fat. They are also a good source of fibre, which makes them filling to eat, and they will keep your digestive system healthy.

There are five ways to get your '5 a day' – the fruit or vegetables can be:

- fresh
- frozen
- dried
- juiced or
- tinned make sure fruit is in water or natural juice, and vegetables are in water without sugar or salt added where possible.

# Ideas to help you get your 5 a day

- add fresh or dried fruit to your breakfast
- have fruit as a snack between meals
- have a bowl of salad with your meal if you have a ready meal, always add extra vegetables or salad to it
- add tinned beans such as red kidney beans and chickpeas to soups, stews, curry and pasta sauces
- use leftover vegetables to make soup.

#### 44 - 45 **A FEW THINGS TO REMEMBER**:

- Potatoes, yams and plantain don't count towards your '5 a day' they are starchy foods (see page 50).
- Fruit juice and smoothies are nourishing but quite concentrated in calories. Keep to only one portion – a small glass – of unsweetened fruit juice or pure fruit smoothie a day. Avoid sugary squash or fruit juice drinks which have added sugar.
- Dried fruits are quite concentrated in natural sugar so have only one portion of these a day.
- Only one portion of pulses like kidney beans, chickpeas and baked beans can be counted as fruit and veg. Any more portions should be counted as a starchy food (see page 51).
- The fruit and veg in sauces, soups, puddings and yoghurts can count towards your five a day – but watch out for the salt and saturated fat in these foods.
- Avocado pears are high in healthy fats, but this means they are also high in calories. Have as a salad garnish only once a week and half an avocado occasionally as a treat.



#### **GETTING YOUR 5 A DAY**

Tips and tricks to help you overcome the common challenges of getting your 5 a day:

# Fruit and vegetables are too expensive

- Try buying fresh fruit and veg when they're in season they're usually cheaper.
- Buy loose fruit and veg rather than pre-packed so you just buy what you need.
- Opt for the supermarket's own-brand tinned, dried and frozen fruit and vegetables – including pulses and beans – to keep costs down.

#### I've got no time to shop for fresh fruit and veg

- Stock up on tinned and frozen fruit and vegetables so you always have them ready to use.
- Dried fruit also keeps well and you can eat it as a snack or add to cereal and other recipes.

#### My family don't like the taste of fruit and veg

- Set them the challenge of trying one new fruit or vegetable a week until you find some they enjoy.
- Sneak in added veg to family meals add grated carrot, chopped peppers or sweetcorn to your meals such as stirfrys, stews and even pizzas. Puree them for sauces or soups or mash into potatoes.
- Cutting fruit and vegetables into easy-to-eat chunks and sticks often makes them more appealing than a whole piece – or try a fruit kebab for dessert.

#### 46 - 47

#### FRUIT AND VEGETABLE PORTIONS

#### Eat 5 or more portions a day. One portion is:

Root vegetables	Corn on the cob	Salad	Whole fresh fruits
Three heaped tablespoons (80g)	One whole	One dessert bowl	One fruit
			<b>(5)</b>
Medium fruits	Small fruits	Large fruits	Grapefruit
Two fruits (80g)	One handful (80g)	One slice, about 5cm thick (80g)	Half (80g)
Tinned fruit in natural juice	Stewed fruit	Dried fruit	Fruit juice
Three heaped tablespoons	Three heaped tablespoons	One heaped tablespoon (30g)	One small glass or small carton (150ml). No more than one a day
		<b>1</b>	

'One thing I learned was you have to plan because it makes life a lot easier. If you know what you're preparing you've got the stuff there and ready for you.'

Rif lost 13lbs



# 48 – 49 BREAD, RICE, POTATOES, PASTA AND OTHER STARCHY FOODS



Eat 7-8 portions a day depending on your weight loss plan

About a third of your food should be starchy foods – this food group is our body's main source of energy and should be a part of all meals.

Choose higher fibre/wholegrain options when possible – they contain more fibre, vitamins and minerals and provide energy that is released slowly, making you feel fuller for longer and less likely to snack between meals.

These may seem like small portions but remember you can use more than one of your portions per meal (see example meal plan on page 73).

For things like cereal, rice and pasta it may be useful to weigh the portion out once to see what it looks like on the plate as a guide for the future. This can also help you prepare to judge your portions when you're eating out.

#### Aren't these foods fattening?

Starchy foods (sometimes called carbohydrates) aren't any more fattening than any of the other food groups. However it can be easy to eat more of these foods than we need, meaning the calories really add up! The key is to not add fat when you're cooking and preparing these foods, and keeping track of your portion sizes.

#### 50 - 51**STARCHY FOOD PORTIONS**

#### Eat 7-8 portions a day depending on your plan. One portion is:

<b>Muesli</b> Not crunchy	Muesli Crunchy oat / granola	Weetabix	Shredded wheat
Two tablespoons (20g)	One tablespoon (20g)	One biscuit	One biscuit
Bread or toast	Bread bun or roll	Pitta bread	Chapatti
One slice, medium thickness	Half a large bun / roll (30g)	Half a pitta or one mini	One small
Crumpet/pikelet	English muffin	Malt loaf	Crackers
One	Half a whole	One small slice (35g)	Three
		•	
Crispbreads	Oats	<b>Yam</b> Boiled	
Four	Three tablespoons (20g) uncooked, (40g) cooked	Two egg-sized pieces or a 11/2-inch thick slice (60g) cooked	
Aller	and the second second		



#### Bagel, plain or cinnamon and raisin

Half



# Pasta

Three heaped tablespoons of plain boiled pasta (80g)



#### Ideas for getting the most from your starchy foods:

- Bake, boil or steam starchy foods, rather than frying them. And avoid adding fat once they're cooked – for example don't add butter to potatoes or chappatis, or creamy sauces to pasta or rice.
- Try making your own breads, rolls, scones or chappatis with wholemeal flour
- Eat potatoes with their skins on to get an extra boost of fibre, vitamins and minerals
- · Add pulses such as lentils, beans and chickpeas to stews or curries



# 52 - 53 MILK AND DAIRY FOODS



# Eat 3 portions a day

This food group includes milk and milk products such as cheese, yoghurt and fromage frais – but not butter, margarine or cream, which are part of the food and drinks high in fat and sugar group. Milk and dairy foods are an important source of calcium and protein.

The fat content varies a lot between different foods in this group. Choose lower-fat versions when you can – this will mean you can benefit from their protein, calcium and other nutrients, but have less fat to go with it.

If you don't drink milk or eat dairy foods, it's good to use a milk substitute like soya milk, with added calcium – go for the unsweetened versions.

#### 54 - 55

#### **MILK AND DAIRY PORTIONS**

#### Have 3 portions a day. One portion is:

#### Milk Semi-skimmed or better still. skimmed

One Glass (200ml)



#### Yoghurt Plain or flavoured. low-fat and low-

Large pot (200g)



#### Cheese Preferably lower-fat (Brie. Camembert, Edam) One matchbox



#### **Cream cheese** Reduced-fat or low-fat varieties

One matchbox sized piece (80g)



#### Fromage frais





Low-fat cottage

cheese



# 'I have skimmed milk now. I think it tastes really good. If I have semi skimmed it tastes strange to me too creamy!'

Vivinne Inst 2st

# 56 - 57

# **CHOOSING LOW-FAT MILK AND DAIRY FOODS**

Check out the tables below to see how different cheese, creams and yoghurts compare – choose the versions that are lower in fat and calories as much as possible.

Cheese facts			
Type of cheese	Total fat per 100g	Saturated fat per 100g	Calories (kcal) per 100g
High fat (more than 17.5g per	100g)		
Mascarpone	44	29	428
Stilton	35	23	410
Cheddar, Red Leicester, Double Gloucester and other hard cheeses	35	22	411
Parmesan	30	19	452
Brie	29	18	343
Soft goat's cheese	26	18	320
Edam	26	16	341
Processed cheese e.g. cheese slices, cheese strings	24	14	297
Camembert	23	14	290
Feta	20	14	250
Mozzarella	20	14	257
Medium fat (3.1g – 17.5g per 1	100g)		
Half-fat cheddar	16	10	273
Reduced-fat processed cheese	13	8	228
Ricotta	8	5	144
Cottage cheese (plain or with additions e.g. pineapple)	4	2	101
Low fat (3g or less per 100g)			
Reduced-fat cottage cheese (plain)	2	1	79
Quark	0.2	0.1	74

Cream comparisons				
Compared item	Total fat per 100g	Saturated fat per 100g	Calories (kcal) per 100g	
Cream				
Clotted	64	40	586	
Double cream	54	33	496	
Whipping cream	40	25	381	
Double cream alternative (buttermilk & vegetable oil blend)	36	25	350	
Soured cream	20	13	205	
Single cream	19	12	193	
Half cream	14	9	148	
Single cream alternative (buttermilk & vegetable oil blend)	13	8	148	
Crème fraîche				
Standard crème fraîche	31	22	378	
Half fat crème fraîche	15	10	162	
Fromage frais				
Natural creamy	8	6	113	
Virtually fat free	0.1	0.1	49	
Yoghurt	Yoghurt			
Greek style	10	7	133	
Thick and creamy	6	4	106	
Greek style (sheep's milk)	6	4	92	
Whole milk	3	2	79	
Soya alternatives	2	0.3	72	
Greek style 0% fat	0	0	57	
Low fat yoghurt	1	0.7	56	
Diet yoghurt	Trace	Trace	54	



# 58 – 59 MEAT, FISH, EGGS, BEANS AND OTHER NON-DAIRY SOURCES OF PROTEIN



Eat 2 or 3 portions a day depending on your weight loss plan

You should eat foods that provide you with protein two or three time a day. Protein is important for your body to work properly and these foods will provide you with vitamins, such as B12, and minerals including iron and zinc.

As well as meat and fish, choose 'alternatives' such as eggs, nuts and nut butter, pulses such as peas, beans and lentils and seeds, quorn  $^{\text{\tiny M}}$  and tofu.



#### 60 - 61 **PROTEIN PORTIONS**

#### Eat 2 or 3 portions a day depending on your plan. One portion is:

Fish

Oily

One medium fillet

(140g raw)

#### Cooked lean meat (without skin & all visible fat removed). Piece about the size of a pack of cards (60g-90g)



#### **Fish** White

One medium fillet (150g raw)



Fish fingers

Three



#### Baked beans in tomato sauce (low-sugar and low-salt if possible)

One small tin (200a)



#### Lentils

Five tablespoons, cooked



#### Beans e.g. red kidney beans, butter

beans, chick peas
Five tablespoons,
cooked (140q)



#### Peanut butter (unsalted)

Two level tablespoons



#### Quorn™, tofu or soya

Two sausages or 120g (uncooked weight)



Eggs

Two



Nuts (unsalted)

Two level tablespoons



# Myth buster: Is there a limit to how many eggs you can eat in a week?

There's no recommended limit on how many eggs you should eat. Eggs can be included in a healthy, balanced diet, but remember that it's a good idea to eat as varied a diet as possible and to use healthier cooking methods when you do have eggs. Boil or poach them rather than frying and avoid adding butter to scrambled eggs.

#### **CHOOSING PROTEIN FOODS**

Some protein foods may also be high in fat, so choosing lower fat alternatives can make sure you are getting enough protein without that extra fat and calories.

- · Choose lean cuts of meat.
- Remove visible fat and skin from meat and poultry.
- Limit how often you choose processed meats such as burgers, bacon, sausages, and pies – they often contain a lot of hidden fat and salt.
- Choose fish, eggs, quorn<sup>™</sup>, beans and lentils a few times a week.
- Cook without adding fat bake, steam, grill, poach or microwave.

#### **Better meat choices**

The type of meat you use and the way you cook it can make a big difference to the amount of calories and saturated fat you eat.

Use the table below to choose meat that is better for you:

Type of meat	Higher calories & fat	Lower calories & fat
Pork	Cooked pork belly joint with fat	Cooked lean pork leg joint
	Per 100g:	Per 100g:
	293 kcal	182 kcal
	23.4g total fat,	5.5g total fat,
	8.2g saturated fat	1.9g saturated fat
Beef	Fried rump steak with fat	Grilled lean rump steak
	Per 100g:	Per 100g:
	228 kcal	177 kcal
	12.7g total fat,	5.9g total fat,
	4.9g saturated fat	2.5g saturated fat
Poultry	Fried chicken breast	Grilled chicken breast
	in breadcrumbs	without skin
	Per 100g:	Per 100g:
	242 kcal	148 kcal
	12.7g total fat,	2.2g total fat,
	2.1g saturated fat	0.6g saturated fat

# 62 - 63 SPREADING FATS, OILS, DRESSINGS AND SAUCES



Eat up to 2 or 3 portions a day





#### Top tips

- Choose a reduced fat spread instead of butter, margarine or ghee.
- Grill, bake, steam, boil or poach your foods.
- If you need to use oil choose small amounts of mono and polyunsaturated oils, such as rapeseed, olive, or sunflower oil. Measure it out with a teaspoon rather than pouring it straight into the pan or use a spray oil.
- Make your own salad dressings using ingredients like balsamic vinegar, low fat yoghurt, lemon juice and herbs.

# **SPREADING FAT, OIL, DRESSING AND SAUCE PORTIONS**

#### One portion is:

Low-fat spread	Oil
	(unsaturate
	oils, e.g. oliv

Two teaspoons



ive, rapeseed, sunflower, corn) One teaspoon





Butter or margarine spread or ghee

One teaspoon



Blue cheese dressing

One teaspoon



Cream (single)

One tablespoon

Salad cream



Two tablespoons



Low fat crème fraiche

Six tablespoons



Gravy or white sauce made with fat and flour base (roux)

Two tablespoons



Low-calorie mayonnaise

Two tablespoons



Mayonnaise

One teaspoon



Gravy or white sauce (made with cornflour, no fat added)

Four tablespoons



Cream (double)/ crème fraiche

Two tablespoons





# 64 - 65 FOODS AND DRINKS HIGH IN FAT AND SUGAR



You can have up to 100kcal to 200kcal a day depending on your weight loss plan.

Remember – if you like, you can spread this allowance out over the week, having none on one day and more on another.

This group includes cakes, crisps, sweets, chocolate, sugary fizzy drinks and alcohol. These tend to be the foods we need to cut down on. While they can be included in a balanced diet, they are not essential.

You should aim to have only small amounts of foods in this group – swap these for healthier versions or keep them for special occasions only.

If the foods you like aren't on the list, use the calorie information, per serving size, from the nutritional information on the packets to work out how much of the food you can eat according to your weight loss plan.

Use food labels to guide you to healthier versions of these foods or healthier alternatives – look at page 79 for more info on food labels.

# 66 - 67 FOODS AND DRINKS HIGH IN FAT AND SUGAR

You can have up to 100 kcal to 200 kcal a day depending on your weight loss plan.

Sugar	Jam	Spirits (ABV 40%)	Chocolate
One teaspoon 16 kcal	One teaspoon 25 kcal	One measure or 'shot' (25ml) 56 kcal	Three squares 78 kcal
	•		<b>3</b> =
Biscuits, plain	Sweets	Glass of wine (ABV 12%)	Ice cream
Two 100 kcal	One small tube or bag 90 kcal	One small glass (125ml) 100 kcal	One small scoop 100 kcal
	99 E 2	<b>9</b>	<u></u>
Lager, cider or beer (ABV 5%)	Bottle of beer (ABV 5%)	Slice of cake	Crisps
Half pint 117 kcal	One 330ml bottle 135 kcal	One small slice (50g) 150 kcal	One small packet (25g) 150 kcal
	0		



#### Tips for eating less fatty and sugary foods

- Choose 'diet', no added sugar or unsweetened versions of fizzy drinks, squashes and fruit juice
- Instead of snacks such as crisps, chocolate, pakora, samosas, sweet pastries and biscuits – choose fruit, plain popcorn, wholegrain crackers or raw vegetables with a low fat dip like salsa or cucumber and yoghurt
- Use semi skimmed milk, 1% or skimmed milk rather than condensed milk or coconut milk.

# 68 - 69 ALCOHOL, CALORIES AND YOUR HEALTH

Alcoholic drinks are included in this group. Most people enjoy a drink or two and there's no reason why you shouldn't have an occasional drink when you're trying to lose weight. But alcohol is high in sugar, so it's high in calories too – drinks can really add up and affect your weight loss. Also, because alcohol is an appetite stimulant, some people notice they tend to eat more when they drink alcohol.

This table shows you the amount of calories in some common drinks:			
Drink	Units	Calories (kcal)	Same as
25ml single spirit (ABV 40%)	1 Unit	56	3 fancy filled individual chocolates (66 kcal)
50ml of cream liqueur (ABV 17%)	1 Unit	118	Slice of Battenberg cake (119 kcal)
275ml bottle of alcopop (ABV 5.5%)	1.5 Units	170	2 chocolate covered biscuits (178 kcal)
330ml bottle of strong lager, beer or cider (ABV 5%)	1.6 Units	135	25g pack of salted crisps (132 kcal)
440ml can of regular lager, beer or cider (ABV 4.5%)	2.6 Units	182	Slice of sponge cake with cream and jam (182 kcal)
Standard glass (175ml) of red, white or rosé wine (ABV 13%)	2.3 Units	166	37g tube of chocolate covered sweets (169 kcal)
Standard glass (125ml) champagne (ABV 12%)	1 Unit	86	9 sweets (90 kcal)
Pint of strong lager, beer or cider (ABV 5%)	2.8 Units	233	Sugar doughnut (242 kcal)
Large glass (250ml) of red, white or rosé wine (ABV 13%)	3.3 Units	195	Mini pork pie (196 kcal)
Pint of extra strong lager, beer or cider (ABV 8%)	4.5 Units	358	Medium takeaway chicken curry (377 kcal)
Bottle (750ml) of red, white or rosé wine (ABV 13.5%)	10 Units	712	2 shish kebabs (714 kcal)

Drinking too much alcohol can also be harmful to your health. It can lead to muscle damage, high blood pressure, stroke and some cancers. So if you drink alcohol, it's important to keep within the sensible limits, however often you drink.

#### **KNOW YOUR UNITS**

A unit is a measure of alcohol. The number of units is based on the size of the drink and its alcohol strength. The ABV (alcohol by volume) figure is the percentage of alcohol in the drink. Different strengths of drinks can contain different amounts of alcohol.



Men	should not regularly drink more than 3 to 4 units of alcohol in a day. That's not much more than a pint of strong lager, beer or cider.
Women	should not regularly drink more than 2 to 3 units of alcohol in a day. That's no more than a standard 175ml glass of wine

### Keep an eye on your glass size!

It's easier than you think for the units to add up when you're drinking wine or pouring your own drinks. Note that wine is only 100ml for a unit, but normal sizes for glasses of wine in the pub are either 175ml (small) or 250ml (large) so that means a glass will be more than one unit.

## 70 - 71 THINK ABOUT DRINKS

Drinking enough is an important part of keeping healthy so you need to have regular non-alcoholic drinks – around 6 to 8 drinks a day.

The amount of drink you need does vary though – for example if you do more activity than usual or if it's a hot day you will need to drink more. You will get some water from the food you eat, but you still need to drink too.

Many people don't realise how many calories they take in through their drinks, so when looking over your food diary think about what you drink and what swaps you can make.

#### **Cold drinks**

Water is the best choice, but you can include other non-alcoholic drinks during the day such as sugar-free squash or fruit juice. Avoid fizzy drinks that contain a lot of sugar and calories so choose sugar-free or 'diet' alternatives instead. Flavoured waters with a hint of fruit are also good for mixing it up, but check they don't have any added sugar.

#### **Hot drinks**

You can include some tea and coffee among your daily drinks, but it's important that this isn't your only source of fluid. This is because they make it harder for your body to absorb the iron you need from the food you eat and also contain caffeine, which is a stimulant.

If you add sugar to your tea and coffee, try gradually reducing the amount you have by half a teaspoon so you get used to the taste before cutting it out completely. Remember to also think about the amount of milk in hot drinks as this can add calories – at home or in the coffee shop go for the skinny option (using skimmed milk) and skip the cream on hot chocolate.

#### **Alcoholic drinks**

Alcoholic drinks should be counted as part of the foods high in fat and/or sugar group. See page 68 for more details.

'My top tip is to drink plenty of water. It's the best drink you can have when you're losing weight because it's got no sugars in it, and no calories.'

Rif lost 13lbs

## **72 - 73 EATING PLAN**

To the right is an example eating plan which shows food and drink choices for both 1,500 and 1,800 kcal.

Obviously no two days are the same and not all of these options may suit you, but it shows you how the plan works and the range of foods you could eat.



1,500 kcal (women)



I,800 kcal (men)

#### Meals

Your weight loss plan will mean making changes, but that doesn't mean you have to stop eating your favourite meals. Nor does it mean you have to spend hours in the kitchen preparing special foods. In fact, many healthy and tasty meals are easy to prepare. If you want to try some new and exciting meals, sign up to our free Heart Matters service. You will be able to access our online recipe finder to search over 140 delicious heart healthy recipes and watch cooking videos of some of our favourites. You will also receive our Heart Matters magazine, which is full of great meal ideas.

Go to  ${\bf bhf.org.uk/heartmatters}$  to find out more.





SHF/heart matters r	ecipes	Food (	Group				
Meals		Fruit and veg	Bread, rice, potato	Milk and dairy	Meat, fish, eggs	Spreading fats, oils & dressing	Foods and drinks high in fat and suga
For 1500 kcal	Number of portions	5+	7	3	2	2	
For 1800 kcal	Number of portions	5+	8	3	3	2	
Breakfast							
Shredded Wheat			2				
Semi skimmed milk	200ml			1			
Glass fruit juice	150ml	1					
Tea, milk no sugar							
Toast wholegrain			1				
Low fat spread	1tsp					1/2	
Jam	2 tsp						50 kcal
Mid-morning							
Tea							
Apple		1					
Lunch							
Egg and tomato wrap	)*						
Wrap	1		2				
Boiled egg	2				1		
Low fat cheese	2 tbs			1			
Tomato	1	1/2					
Lettuce							
Side salad	1 bowl	1					
Water							
Malt loaf	1 slice 35g		1				
Dinner							
Spaghetti bolognaise							
Spaghetti*	6 heaped tbs		2				
Meat sauce* Made with tinned tomatoes, onion, carrots, celery and mushrooms	1/6 1/4	1			1 2		
Mixed green salad		1					
Fat free dressing	2 tbs					1	
Yoghurt	200g			1			
Glass wine	125ml						100 kcal
Total	1500 kcal	5 ½	7	3	2	1	100 kcal
	1800 kcal	5 ½	8	3	3	1 ½	150 kcal

## 74 - 75 You can use the table below to track your portions

	Food Group					
Meals	Fruit and veg	Bread, rice, potato	Milk and dairy	Meat, fish, eggs	Spreading fats, oils & dressing	Foods and drinks high in fat and sugar
Breakfast						
Mid-morning						
Lunch						
Luncn						
Mid-afternoon						
Dinner						
Total						

REMEMBER! You don't have to use all your allowance on one day – you can balance it out over the week to make it work for you.

There are two more of these tables at the back of this booklet, and you can also download and print more tracking sheets from bhf.org.uk/factsnotfads

## 76 - 77 CUTTING DOWN ON SALT AND SATURATED FAT

To keep your heart healthy it's important that you don't eat too much salt or saturated fat.

Eating too much salt can increase your risk of high blood pressure, and this increases your chance of developing coronary heart disease. The recommended maximum amount of salt for adults is 6g a day – which is about a level teaspoon. Most people don't realise how much salt they're having and go over this limit

Remember that all types of salt count including sea salt, flakes, crystals and garlic salt and it's not just about the salt that you add to food yourself. Most of the salt we eat is 'hidden' in foods. Foods high in salt include soups, sauces, cheese, savoury snacks, biscuits, pizza, ready meals and fast foods. There can also be a lot of salt in everyday foods like bread and breakfast cereals.

'I think you should be able to give yourself treats. The weekend is a natural time to 'go wild', so I do – but not that wild!'

**Andy lost 1st 7lbs** 

#### Top tips for reducing your salt intake

- Add less salt when cooking don't use it when you're boiling vegetables or pasta for example.
- Don't add salt to your food at the table your taste buds will soon adapt to the taste. Experiment with herbs and spices to add extra flavour.
- Choose foods labelled 'low salt' or 'no added salt'.
- Swap salty snacks such as crisps and salted nuts for fruit and vegetables.
- Avoid saltier foods such as bacon, cheese, takeaways, ready meals and other processed food.

#### Saturated fats

These can raise the amount of cholesterol in your blood, especially the harmful LDL cholesterol which increases the risk of fatty deposits developing in your arteries.

#### Top tips to cut the amount of fat you eat

- Cut down on high fat snacks like crisps, chocolates, biscuits, samosas and pakoras.
- Change to low fat dairy products: use semi-skimmed or skimmed milk and choose low fat yoghurts and cheese.
- Buy the leanest cuts of meat you can and avoid processed meat products like sausages and bacon.
- Remove the skin and visible fat from meat before cooking.
- Try baking, boiling, steaming, poaching or microwaving your food instead of frying, so that you don't need to add fat. Buy a non-stick frying pan and roasting tray so you can cook without adding fat.
- Measure out oil with a teaspoon or use spray oil rather than pouring it straight from the bottle.
- Spoon off fats and oils from casseroles and curries.



## 78 - 79 **SHOPPING**

#### **Food labels**

Getting to grips with food labels will help you compare products when you're shopping and make healthier choices to support your weight loss.

Most foods have a nutritional information panel either on the back or side of the pack. Find the 'per 100g' column, and then compare them with the figures shown in the box below to see whether it's low, medium or high.

All measures per 100g	Low Medium A healthier choice OK most of the time		<b>High</b> Just occasionally	
Sugars	5g or less	5.1g – 22.5g	More than 22.5g	More than 27g / portion
Fat	3g or less	3.1g – 17.5g	More than 17.5g	More than 21g / portion
Saturates	1.5g or less	1.6g – 5g	More than 5g	More than 6g / portion
Salt	0.30g or less	0.31g – 1.5g	More than 1.5g	More than 1.8g/ portion

As well as looking at labels, here are a few more tips for successful food shopping:

- Write a list before you go this will help you focus only on what you need and could save you time and money too.
- Never go shopping when you're hungry you'll find it much easier to avoid temptation and just buy the foods you'd planned.
- Get smart about 'bargains' we all love to save money, but if the special offers are on foods high in calories is it really worth it?

## **80 - 81 EATING OUT**

Eating out usually means we have little control over how food is prepared or how large the portion is. The food also tends to be high in fat, salt and sugar and the healthy choices are not that obvious. But there are some things you can do to reduce the impact on your weight loss goals, meaning having the odd meal out is unlikely to make a difference to your weight in the long run.



#### **TOP TIPS:**

- Ask to go 'skinny' on coffees and hot chocolate.
- Choose a scone or currant bun instead of a pastry, cream cake or chocolate muffin.
- If sandwiches are being made deli style, say no to extra cheese, mayo and sauces.
- Plan what you're going to eat before you go some companies have online menus you can use to choose the healthier options.
- Portion sizes are often bigger when you're eating out so don't feel you have to finish what's on your plate.
   Share a starter or pudding rather than having your own.
- Ask for dressings and sauces on the side so you can decide how much to add and remember the 'extras' you add like cheese, sour cream and dressings can be high in fat and salt.
- Go for tomato or vegetable-based sauces and soups rather than cream, coconut or cheese-based ones.
- Choose plain boiled rice instead of fried and go for boiled or jacket potatoes rather than chips or wedges.
- Choose steamed or stir-fried options rather than deep-fried dishes – batter is off the menu!



## **84 - 85 STAY ON TRACK**

- Think positive: Rather than concentrating on what you can't have, focus on ways to eat more healthily.
- Overcome obstacles with forward planning: Think how you will deal with challenging situations before they arise. For instance, if you are eating out you can check the menus beforehand to find a healthy option.
- Identify changes: Look over your goals and pick out what you need to do to achieve them or who might be able to help. For example, talking to your family, clearing out your cupboards, looking up some recipes or asking a friend at work to join you in lunchtime walks.
- Don't let one slip ruin your hard work a lapse is not a collapse. If you break your plan for a few hours or days, it is not the end of the world. Try not to see your goals as 'all or nothing'. Learn from what went wrong and get back on track as soon as you are ready.
- Make sure you plan something (healthy) to reward yourself when you reach your goals (see page 89) – this will keep you going if it does get tough.

#### **MAKE SMALL CHANGES**

Start small. Small changes add up to a big difference and they don't need to be difficult.

Small change	Calories (kcal) saved
Leaving off the spread from a sandwich	57
Swap your croissant for a wholemeal fruit scone	60
Swap a chocolate covered biscuit for an apple	73
Swap a pint of semi skimmed milk for skimmed	79
Instead of cheese (40g) on toast go for beans (80g)	101
Switching a can of fizzy drink to sugar free squash	127

For heart healthy recipes, sign up to our free Heart Matters service. You'll be able to access our online recipe finder and also receive our Heart Matters magazine which is full of great meal ideas.

You can also download our Healthy Heart Recipe Finder app to your iPhone or Android smartphone. It has over 100 recipes from all over the world and a handy shopping list feature.

Go to **bhf.org.uk/heartmatters** to find out more.

'I try to focus on the real benefit for me, and what makes me feel good. I think that's the key thing.'

Pam lost 3st



## 86 - 87 CHANGE YOUR BEHAVIOUR

As you know, changing your diet needs a lot of careful thought and effort. Often we know what we should be doing, but somehow find it difficult to stick to changes. That's not to say it's always an uphill battle, but there are some things you can do to make it a bit easier for yourself. Many of these things involve a little planning ahead or thinking about things differently. They all help you feel more in control of what you are trying to achieve.

For a lot of people these 'behaviour changes' are the key to successful and permanent weight loss.

# The list below shows some simple actions which people have found helpful:

- · eating at the same time every day
- eating sitting down at the table
- do nothing else while eating (don't waste the calories taste and enjoy them!)
- pause during meals and put your knife and fork down between mouthfuls
- shopping on a full stomach
- writing a shopping list and stick to it
- keeping healthy snacks easily to hand (e.g. fresh fruit in a bowl, chopped salad or vegetables in the fridge)
- cleaning your teeth after a meal or when you get the urge to overeat
- serving your meal straight onto a plate and remove serving dishes from the table so you're less tempted to eat too much
- practicing refusing offers to overeat learn to say 'no thank you' politely but firmly.

## 88 - 89 KNOW YOUR DANGER POINTS

As well as things you can do differently, there are also ways you can teach yourself to think differently. Along with your food diary, using the suggestions below can help you get your 'mind over matter' and feel more in control of your weight loss.

#### **Real hunger or cravings**

A regular eating pattern is the best way to keep hunger at bay, but often you can experience a strong urge to eat, usually for a specific type of food such as a pudding after a very filling evening meal. Before you eat, check that you are really hungry rather than just eating at a certain time or occasion out of habit. Try waiting 20 minutes, if you aren't actually hungry these feelings will pass. Using distractions will also help you control your eating – make a phone call, do the washing up or clean your teeth.

#### **Feelings or triggers**

Be aware of how your feelings affect what you want to eat. For example do you eat more when you are bored, lonely or upset? Noticing a pattern can help you plan how to cope. Identifying activities apart from food that you find comforting is one way round this problem. You could treat yourself to a new magazine or listen to your favourite music instead.





#### **REWARD YOURSELF**

Rewards can make it more likely you will achieve your goals. They should not be food or drink and need not be expensive. Here are some suggestions that have worked for others:

- time to yourself such as a soak in the bath or sitting in the garden
- buy yourself a new magazine, item of make up, new DVD or video game
- take a trip to a cinema, theatre or art gallery
- have a manicure, pedicure or massage
- donate to your favourite charity.



## 90 - 91 **EMMA'S STORY**

I knew I was really overweight, but I didn't want to acknowledge it, so I just sort of forgot about it. But I got to a place where I knew if I got any bigger I would never be happy unless I started losing weight.

My friend is a personal trainer and she offered to help me, but because of an existing illness she said I needed go to the doctor to get checked out before we started. I went and they gave me the BHF weight loss plan to do alongside the exercise.

I went home and read the plan and said 'right this is it – it's now or never'. So although I'd put on the weight gradually the decision to start losing weight was an overnight thing – everything had clicked into place.

The hardest part about losing weight is the time it takes – it's not overnight. I've lost nearly 9 stone now and sometimes it was hard to keep it going. But there's no way of getting round it – no weight loss is easy. And I know that I'm always going to have to watch what I eat.

Starting cycling really helped me. I set myself the goal of completing the BHF London to Brighton bike ride. My first 6 miles of training were awful – I hated every minute of it, puffing and panting. But after a while I started to really enjoy it. Now I can cycle 75 miles plus with no problem, it's become a social thing and my boyfriend and I go out for a ride as much as we can. We get to spend time together and it's so much better for me than sitting in a pub or on the sofa thinking about what I can eat.

My advice to others is to be your own inspiration – focus on yourself, make small goals, take realistic baby steps – if you don't you will go stir crazy. Embrace everything and then celebrate when you can. Even now I sometimes have to look in the mirror and tell myself that I've worked really hard to get where I am. And I've had great support – without it I would not be where I am now.

It's the small things like being comfortable wearing a dress that have made all the difference. And now I can do things I'd missed out on in the past like ride my horses, and I definitely wouldn't have found cycling if I hadn't lost the weight.

#### **Emma lost 9st**



## 92 - 93 **GET MOVING**

This guide has mainly focused on how to reduce your calorie intake to help you lose weight, but you will know from page 14 that you can also lose weight by increasing the amount of calories you burn being active. Increasing your daily activity helps burn calories that would otherwise end up stored as fat. It also builds muscle. The more muscle you have the more energy your body uses when resting and the easier it is to lose weight.

Regular activity is a vital part of your weight loss journey – it's essential to maintain a healthy weight in the long term. Physical activity also improves your heart health and reduces the risk of developing heart disease, diabetes and some cancers. This is true no matter what weight you are or how much weight you lose as a result of being active.

Physical activity	Calories Burnt				
	Based on 40 year old weighing 11 stone (70kg)	Based on 60 year old weighing 14 stone (89kg)			
10 mins walking up stairs	93	135			
30 mins washing the car	157	229			
30 mins mowing the lawn	192	279			
30 mins of ironing	80	117			
1 hour of golf	314	457			
1 hour of light dog walking	196	284			
30 mins light rowing machine	122	178			
30 mins medium swimming	279	406			
30 mins recreational badminton	314	457			
30 mins medium walking	175	254			
30 mins medium cycling	279	406			

#### **HOW MUCH SHOULD YOU AIM TO DO?**

For weight loss and heart health, you should aim to exercise daily and in total should be clocking up at least 150 minutes of moderate intensity activity every week – that's activity which involves moving different parts of your body, getting slightly breathless (but still able to talk) and becoming a little hot and sweaty.

This doesn't have to mean going to classes or taking up jogging. It's more about finding something which suits you – and which is safe and enjoyable. Aim to increase your activity levels gradually. Start by aiming for up to half an hour a day of moderate activity on at least five days of the week. Then build this up gradually to help with your weight loss.

#### What activity should you do?

You can build activity into your everyday life with a bit of thought and determination. Walking is particularly good because it doesn't cost anything and you don't need a membership or any special kit other than sensible shoes! People have found that taking the stairs instead of the lift (up as well as down), walking to the shops, cycling to work, digging the garden or playing outdoors with the children can make quite a difference.

If more structured exercise appeals to you – such as swimming, the gym or exercise classes – find out if your local leisure centre runs sessions at a time which suits you.

Our **Get active**, **stay active** booklet has information, tips and support to help you set some goals and build activity into your day – download or order for free at **bhf.org.uk/publications**.

If you have any health problems, check with your doctor before starting a physical activity programme.

We also have an online physical activity calculator which is easy to use and a great way to see how all activity counts towards your weight loss – from daily chores to more intense activity like running or cycling. The table shows some examples, but go to **bhf.org.uk/calories** to get the results tailored to you.



## 96 - 97 TRACK YOUR PROGRESS

It's really important to track your progress so you can see how you are doing and check your progress against the S.M.A.R.T. goals you have set yourself. The chart on page 100 will help you to record everything.

#### **Monitoring your weight**

We recommend you keep a regular record of your weight. But don't be tempted to weigh yourself more than once a week.

Weigh yourself on the same scales and at the same time of day, without clothes if possible. Remember you are looking for a gradual weight loss of 1-2 pounds (0.5-1 kg) per week.

There may be some weeks when you lose more weight than this and other weeks where your weight may stay the same or go up. There can be many reasons for this – being unwell, a special occasion, water retention or being more active – but by tracing everything you will be able to look back and see why this may have happened.

#### Rewards

Make sure you plan your non-food-based rewards (see page 89) to keep you going when it gets tough, and to give yourself a pat on the back when you get there. You can use them for reaching 'behaviour' goals as well as weight goals. Make sure you think about how you are going to reward yourself before you start your weight loss plan, as this will motivate you.



## 98 - 99 **RIF'S STORY**

My friends were the ones who encouraged me to lose weight. They'd taken part in a weight loss programme and I saw their results. One went seriously into it, and now he looks younger and slimmer. If he can do it I can do it as well.

I've started exercising twice a week. The main thing I've learnt is that you've got to keep going at it. In the past I would always say 'I'm busy, I haven't got time'. I was always making excuses – but you can make time, you've got to put the effort in. You've just got to push yourself basically.

I've changed the way I'm eating. The hardest part was giving up the 'bad' foods, you know your children tend to like those kind of foods and it's temptation! But my advice would be to plan your way in – I've found preparing food that was a lot healthier does take more time, but if you have a menu ready for the week it makes life a lot easier, so you go home, you know what you're preparing, you've got the stuff there and ready for you.

I've lost just under a stone and 6cm from my waistline. It was quite hard going – I've still got quite a way to go but it's quite a loss for me.

Now I'm fitting into trousers that I haven't worn for years – I feel good that I'm back into some of my old jeans, and when a lot of friends come up to you it boosts your confidence even more – all those things have definitely encouraged me.

So I would say just don't give up, keep trying. If you keep going you'll eventually succeed. A lot of people say'l can't do it' – but there's no way you can if you don't try.

**Rif lost 13lbs** 



## **PROGRESS CHART**

		Goals			Achieve	ments
Week	Date	Weight	Behaviours/activities e.g. Stick to portion limits all week	Rewards	Weight	Behaviours/activities e.g. Lost 2lbs and exercised every day

You can record your achievements after each week or just every month, whichever you prefer.

This progress chart is only for 8 weeks (2 months) – when you finish it, you can download and print another chart from bhf.org.uk/factsnotfads



## 102-103 **KEEP AT IT**

Some people say losing weight is not that difficult, it's keeping it off that's the hard bit!

If you have a tendency to gain weight, you'll always need to keep an eye on your weight.

## To keep to a healthy weight or to prevent weight gain:

- keep following the rules of the eatwell plate you may find that it becomes easier over time and that filling up on foods from the main four food groups leaves you with less space for the high-calorie 'fatty and sugary foods'
- remind yourself how good it feels to have reached some of your goals
- if your weight goes up a bit, don't despair. By reassessing things, making a few small changes, and getting support, you will start to lose a few pounds again.

## 104-105 **PAM'S STORY**

I was about I5 years old when someone gave me a diet book. At the time I didn't realise anyone thought of me as overweight, and when I look back at pictures I wasn't! But I started being conscious of what I ate.

From then on I yo-yo dieted, but a couple of years ago I made a lasting change – I lost three stone and I've kept it off.

One of the key things was recognising how I feel and how that affects how I eat. Thinking 'what do you really need? Do you need a box of chocolates, or do you need to cry, or do you need a hug?'

For exercise what I've tried to do is find things that I really enjoy, the stuff that I'd do even if there wasn't anyone cracking the whip. I think you need to make sure you're going to the gym because you want to feel good and you want to live longer and be healthier – focus on the real benefit for you. That's the key thing.

One of the biggest challenges is other people's expectations – 'oh go on, treat yourself, live a little!' it's important to find ways to feel strong in yourself, to not give in just because it's what somebody else wants for you when it isn't what you want for you. Concentrate on doing it because you're the one who wants to do it and this is good for you.

I know I'm always going to have to have my eye on the ball. It can sound a bit pessimistic but realistically I can't ever just say 'I'm not going to think about how I feel or what I'm eating and now that I'm thinner I can just live my life'. That's what I've done before and I've just put the weight back on.

But there are definitely things about the way I eat and the way that I feel and the way I react to things that I have changed for good. I'm not forcing myself, it just that's the way I do it now. It's about making habits that stick.

Pam lost 3st



## **106 – 107 OTHER OPTIONS**

If this weight loss plan isn't working for you, there are some commercial and self-help alternatives available that meet best practice guidelines and may suit you better.

If you need more personal, face to face support you may want to join a commercial group such as Weight Watchers, Slimming World or Counterweight. These may be available as weight loss programmes on prescription in your area – talk to your doctor about this.

There are also a number of online options – including the NHS Choices 12 week weight loss plan.

If you do decide to try something different, make sure:

- the weight loss offered is realistic
- it provides complete nutrition (it doesn't miss any food groups out)
- it gives support and education
- you discuss it with a healthcare professional like your GP or a dietitian.

#### Need more help?

If you would like help from someone who can talk through your weight loss plan personally, ask your doctor to refer you to a dietitian, or talk to your practice nurse.

There are also some websites where you can get more help and information:

www.bdaweightwise.com

www.weightconcern.org.uk

www.nhs.uk/livewell/loseweight



# JOIN THE FIGHT

Coronary heart disease is the UK's single biggest killer.

As a charity we rely on you to help us fund our work, researching the causes and treatment of heart disease, and providing the vital information and support that helps people like you keep their hearts healthy.

## JOIN OUR FIGHT FOR EVERY HEARTBEAT IN THE UK.

- Make a donation by filling out the donation form overleaf
- Set up a direct debit, give a gift in memory or leave a gift in your Will at **bhf.org.uk/donate**
- Take part in one of our events **bhf.org.uk/events**
- Give to your local BHF shop or become a volunteer bhf.org.uk/volunteer

#### YOUR WEIGHT LOSS PLAN - QUICK GUIDE

Food group	1,500 kcal (women)	1,800 kcal (men)	
Fruit & vegetables	5 or more portions	5 or more portions	
Bread, rice, potatoes, pasta and other starchy foods	7 portions	8 portions	
Milk and dairy foods	3 portions	3 portions	
Meat fish, eggs, beans and other non-dairy sources of protein	2 portions	3 portions	
Spreading fats, oils, dressings & sauces	2 portions	3 portions	
High fat/high sugar foods and alcohol	Up to 100 kcal	Up to 200 kcal	

#### **Portion size guides**

- Fruit and vegetables page 42
- Starchy foods page 48
- Milk and dairy page 52
- Meat fish and other protein foods page 58
- Fats, oils, sauces and dressings page 62
- Foods high in fat or sugar page 64



Coronary heart disease is the UK's single biggest killer.

For over 50 years we've pioneered research that's transformed the lives of people living with heart and circulatory conditions. Our work has been central to the discoveries of vital treatments that are changing the fight against heart disease.

But so many people still need our help.

From babies born with life-threatening heart problems to the many Mums, Dads and Grandparents who survive a heart attack and endure the daily battles of heart failure.

Join our fight for every heartbeat in the UK. Every pound raised, minute of your time and donation to our shops will help make a difference to people's lives.



bhf.org.uk